

A book of Climate Stories, written by older citizens of Cork has been published, see page 7

#### MANAGEMENT REPORT OF THE CHIEF EXECUTIVE TO: SOUTHERN COMMITTEE - MARCH 2022 ENVIRONMENT/CLIMATE ACTION/EMERGENCY SERVICES/RURAL BROADBAND

| Environmental Enquiries & Incident Reports. How to contact us:                      |                            |                      |  |  |
|---|----------------------------|----------------------|--|--|
| Subject Email Phone   |                            |                      |  |  |
| Civic Amenity Sites & Recycling   | recycling@corkcoco.ie      | <u>(021) 4285518</u> |  |  |
| Waste & Litter complaints   | antilitterunit@corkcoco.ie | <u>(021) 4285518</u> |  |  |
| Other Waste Enquiries   | antilitterunit@corkcoco.ie | <u>(021) 4532700</u> |  |  |
| Water, Air, Noise, Agric, other   | environ@corkcoco.ie        | <u>(021) 4532700</u> |  |  |
| Veterinary/Animal Welfare   | vets@corkcoco.ie           | <u>(021)4285405</u>  |  |  |
| Access to Information on the Environment (AIE)                                      | aie.requests@corkcoco.ie   | <u>(021) 4532700</u> |  |  |
| You can also make a range of environmental enquiries and reports via YourCouncil.ie |                            |                      |  |  |



LOUIS DUFFY DIRECTOR OF SERVICE DATE: MARCH 2022

| 1. PART 1 NEWS & UPDATES   | 5  |
|--|----|
| 1.1 CONSULTATION ON THE CLEAN AIR STRATEGY FOR IRELAND                                       | 5  |
| 1.2 AIR QUALITY MONITOR FOR CARRIGALINE  | 5  |
| 1.3 Stories from the Waterside - A World Water Day Event                                     | 6  |
| 1.4 CATCHMENTS NEWSLETTER – WINTER 2021  | 6  |
| 1.5 PUBLIC CONSULTATION ON THE DRAFT RIVER BASIN MANAGEMENT PLAN FOR IRELAND 2022-2027.      | 7  |
| 1.6 CLIMATE ACTION UPDATE  | 7  |
| 1.7 ENERGY PROGRAMME   | 9  |
| 1.8 COMMUNITY ENVIRONMENTAL AWARENESS PROGRAMMES   | 10 |
| 1.8.1. FREE SERVICE TO DISPOSE OF UNUSED MEDICINES PROPERLY (DUMP)                           | 10 |
| 1.8.2. CLEAN COASTS COMPETITION  | 10 |
| 1.8.3. School Gardens  | 11 |
| 1.8.4. SUSTAINABLE GARDENING WORKSHOP  | 12 |
| 1.8.5. CIRCULAR FASHION WORKSHOPS  | 12 |
| 1.8.6. SCHOOL WATER REFILL STATION COMPETITION   | 13 |
| 1.8.7. Environmental Themed School Workshops   | 14 |
| 1.9 MAJOR EMERGENCY MANAGEMENT (MEM) UPDATE  | 15 |
| 1.10 CONTROLLED BURNING  | 15 |
| 1.11 NATIONAL BROADBAND PLAN (NBP)-UPDATE FIBRE ROLL-OUT                                     | 16 |
| 2. PART 2 WORK PROGRAMME REPORTS FOR Q4 2021   | 21 |
| 2.1 FIRE & BUILDING CONTROL  | 21 |
| 2.1.1 FIRE OPERATIONS  | 21 |
| 2.1.2 FIRE SAFETY CERTIFICATES(FSC)/COMMENCEMENT NOTICES/DISABILITY ACCESS CERTIFICATES(DAC) | 21 |
| 2.2 CIVIL DEFENCE  | 27 |
| 2.3 WATER  | 30 |
| 2.3.1 PUBLIC DRINKING WATER MONITORING PROGRAM 2021:   | 30 |
| 2.3.2 PRIVATE DRINKING WATER COMPLIANCE MONITORING   | 30 |
| 2.3.3 BATHING WATER COMPLIANCE PROGRAMME 2021  | 31 |

| 2.3.4   | Agricultural Inspection Program  | 34 |
|---------|--|----|
| 2.3.5   | Septic Tank Inspection Program   | 34 |
| 2.3.6   | UPDATE ON SEPTIC TANK INSPECTION PROGRAM 2013 – 2020   | 35 |
| 2.3.7   | UPDATE ON TRACKING OF COMPLIANCE WITH ADVISORY NOTICES 2013 – 2020   | 35 |
| 2.3.8   | DWWTS GRANT PAYMENTS BY CORK COUNTY COUNCIL (TO 31/12/2021)  | 36 |
| 2.3.9   | MUNICIPAL WASTE WATER SAMPLING PROGRAM SUMMARY   | 37 |
| 2.3.10  | TRADE WASTE WATER DISCHARGE LICENSE INSPECTION PROGRAM – DISCHARGES TO WATER   | 39 |
| 2.4 A   | AIR & NOISE  | 40 |
| 2.4.1.  | NUMBERS OF LICENSES UNDER AIR POLLUTIONS ACTS AND RELATED REGULATIONS  | 40 |
| 2.4.2.  | INSPECTIONS UNDER AIR POLLUTION ACTS AND RELATED REGULATIONS   | 41 |
| 2.4.3.  | COAL REGULATIONS – LOW SMOKE ZONE INSPECTION PROGRAM   | 42 |
| 2.4.4.  | Coal Regulations – Non-ban area Inspection Program   | 42 |
| 2.4.5.  | COAL REGULATIONS – MOBILE/MULTI-AGENCY CHECKPOINTS   | 42 |
| 2.5. V  | Vaste  | 43 |
| 2.5.1.  | INSPECTIONS 1ST OCTOBER – 31 <sup>st</sup> December 2021   | 43 |
| 2.5.2.  | Civic Amenity Sites  | 44 |
| 2.5.3.  | DECISIONS MADE WASTE FACILITY PERMIT & WASTE CERT OF REGISTRATION APPLICATIONS OCTOBER 1 <sup>st</sup> – 31 <sup>st</sup> December | 45 |
| 2.5.4.  | Bring sites  | 46 |
| 2.5.5.  | LITTER FINES - ENVIRONMENT DIRECTORATE LITTER WARDENS YTD 2021*  | 46 |
| 2.5.6.  | LITTER FINES BY CATEGORY - ENVIRONMENT DIRECTORATE LITTER WARDENS  | 47 |
| 2.5.7.  | LITTER FINES - MUNICIPAL DISTRICT LITTER WARDENS YTD 2021 *  | 47 |
| 2.5.8.  | ANTI LITTER UNIT & OTHER ENVIRONMENTAL COMPLAINTS BY TYPE  | 48 |
| 2.5.9.  | ANTI LITTER UNIT & OTHER ENVIRONMENTAL COMPLAINTS BY MDC   | 48 |
| 2.5.10. | ANTI LITTER UNIT STATISTICS  | 49 |
| 2.5.11. | PROSECUTIONS (UNDER WMA 1997)  | 49 |
| 2.6. V  | /eterinary & Food Safety   | 50 |
| 2.6.1.  | NO. OF DOG LICENCES ISSUED   | 50 |
| 2.6.2.  | NO. OF DOG FINES ISSUED  | 50 |
| 2.6.3.  | NO. OF REGISTERED DOG BREEDING ESTABLISHMENTS  | 51 |

| 2.6.4. | Approved/Registered Food Premises                              | 51 |
|--------|--|----|
| 2.6.5. | Control of Horses  | 51 |
| 2.7. C | LIMATE ACTION & ENERGY   | 52 |
| 2.7.1  | CLIMATE ACTION REGIONAL OFFICE (CARO), ATLANTIC SEABOARD SOUTH | 52 |
| 2.7.2  | ENERGY MANAGEMENT  | 54 |

# 1. Part 1 News & Updates

## 1.1 Consultation on the Clean Air Strategy for Ireland

On 7<sup>th</sup> March Government opened a public consultation on a <u>Draft Clean Air Strategy for Ireland</u>. The stated aim of the draft strategy is to provide a high-level policy framework to identify and promote integrated measures across government to reduce air pollution and promote cleaner ambient air while delivering on wider national objectives.

The closing date for submissions is **3 May 2022** 

Short responses (max 500 words) can be submitted on <u>online form.</u> Longer submissions can be sent by email to <u>airquality@decc.gov.ie</u> or post to,

Clean Air Strategy Public Consultation Air Quality Division Department of the Environment, Climate and Communications Newtown Road Wexford Y35 AP90

### **1.2** Air Quality Monitor for Carrigaline

As part of an ongoing strategy to increase the number of representative air quality monitoring sites in the county, we are planning to install a particulate matter (PM) monitoring device in Carrigaline in the near future. Work on site selection, in conjunction with Environment Protection Agency (EPA), is well advanced. The device, when operational, will be connected to the EPA's national air quality network and will provide data on PM 10 and PM 2.5 emissions, accessible by the public in real-time.





## **1.3** Stories from the Waterside - A World Water Day Event


The Local Authority Waters Progamme Office (LAWPRO) asking you to join us to celebrate World Water Day at 7.30pm on March 22<sup>nd</sup> 2022.

This online event will feature writers sharing their Stories from the Waterside with Jim Finn of Tipp FM and reflections on what their stories and local water catchments mean to them. The event is supported by the LAWPRO, Inland Fisheries Ireland, the Heritage Council, Waterways Ireland and the Heritage Officers Programme.

For more details clink on the flier attached or the link below <u>Stories from the Waterside 2022 - Local Authority Water Programme (lawaters.ie)</u>

### **1.4 Catchments Newsletter – Winter 2021**

The latest edition of the Catchments Newsletter is available at <a href="https://www.catchments.ie/download/catchments-newsletter-sharing-science-and-stories-winter-2021/">https://www.catchments.ie/download/catchments-newsletter-sharing-science-and-stories-winter-2021/</a>

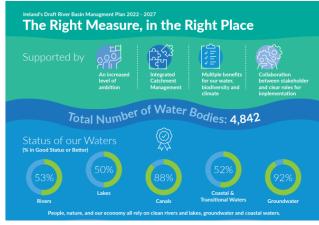


(03\_2022\_S)



## **1.5** *Public Consultation on the draft River Basin Management Plan for Ireland 2022-*2027.

The draft River Basin Management Plan for Ireland 2022-2027 remains open for public consultation until 31st March last. Details on how to make submissions, observations and comments on the proposed plan can be found at <a href="https://www.gov.ie/draftRBMP">https://www.gov.ie/draftRBMP</a>.



### (10\_2021\_W)

### **1.6** Climate Action Update

### Lunch with Climate

The first Lunch with Climate talk for 2022 took place on the 16<sup>th</sup> February. The talk was open to staff members, elected representatives and Environment SPC members. This talk focused on Gardening for a Changing Climate and was attended by 67 people. The next talk is being planned for April.

## LUNCH with CLIMATE Gardening in a Changing Climate

#### Register for the event: Colette.creedon@corkcoco.ie



### ABOUT THIS SESSION:



Join Garden Designer and Co-Founder of Two Green Shoots, Kloe Wood, to discover how to make your garden a force for good in helping tackle Climate Change and the Biodiversity crisis. Step inside a showcase edible, nature-focused garden (virtually!) to learn about some really simple, practical tips and ideas to try out in your own green space, big or small.

Chaired by Director of Service, Louis Duffy, the talk will be followed by discussion, where participants can share their own experiences and where questions can be debated. All staff and elected members are welcome!

Organised by the Climate Action Team in part-delivery of actions 53-55 of the Cork County Climate Adaptation Strategy for climate awareness

Climate Action is all about change and we are all part of the change.

#### Voices of Experience – Collection of Climate Stories

A book of Climate Stories, written by older citizens of Cork has been published. The initiative aims to raise awareness of climate change particularly focusing on the emotional responses of contributors to climate change in Cork County. The book is available digitally on the Council website and through the libraries, including Borrowbox. The project was an initiative of the Climate Action Unit in conjunction with Age Friendly and the Older Person's Council.

#### Voices of Experience-Climate Stories

#### Software System

The Climate Section is working with the Corporate Section of the Council to develop a software system that would monitor the progress being made on the actions attached to Cork County Council's Climate Adaptation Strategy. A first draft of the software has been presented to the DOS Climate Team and work is now progressing with the reporting function of the software.

#### **Cork County Council Climate Adaptation**

Cork County Council adopted its first Climate Adaptation Strategy in 2019. This Strategy set out an extensive list of actions, under seven high level goals as listed below that are required to build resilience in its service delivery in the face of ever-increasing Climate Impacts:

- Local Adaptation Governance and Business Operations
- Infrastructure and Built Environment
- Land use and Development
- Drainage and Flood Management
- Natural Resources and Cultural Infrastructure
- Community, Health & Wellbeing
- Other Sectors & Agencies

A report on the progress for the second year was submitted to the Department of the Environment, Climate and Communications in October 2021. This work will continue and grow through 2022.

The Climate Action & Low Carbon Development (Amendment) Act 2021 will require the Council to make a Local Authority Climate Action Plan which will specify the mitigation measures and adaptation measures to be adopted by the local authority.



Voices of Experience

## 1.7 Energy Programme

### ISO 50001 Energy Management Surveillance Audit

Cork County Councils Energy Management System (EnMS) is accredited to the ISO 50001 standard. Cork County Council is therefore compliant with SI 426, which is the statutory instrument that requires all large organisations to either have completed an organisational energy audit or have implemented an approved EnMS. A recertification audit is scheduled for March 2022.

### **Building Energy Audit**

The Energy & Climate Change Section have commissioned an energy audit of a broad range of council buildings including a fire station, area office, administrative office, civic amenity site, library, and a machinery yard. The results and recommendations from the audit report will provide a menu of actions to improve energy efficiency in each building. The buildings chosen are representative of the Council's building stock and outcomes of the audits will allow the cost of a broader energy efficiency upgrade programme to be estimated. The desktop study is completed as are the on-site surveys. The Consultant is currently working on the audit reports. The audit will include a commercial Building Energy Rating (BER) assessment for each building. Covid 19 together with resources changes within the Consultant's Firm have impacted on the time schedule of this project.

### Indoor Lighting Project

A Consultant was appointed to carry out an indoor lighting survey at 37 locations across County Cork. The sites represent a diverse mix of building uses from fire stations to offices, libraries, and museums.

The study was commissioned to examine the current lighting systems in the 37 locations, estimate the current lighting consumption associated with same, specify potential LED options for retrofit and develop the business case for investment. The surveys took place in mid – September. The Consultant provided the Council with the key findings from the survey in November 2020 including costings.

From a purely economic perspective, it was not feasible to carry out LED retrofit works across all 37 buildings. The buildings that showed a return period of less than 10 years were identified and were part of an LED retrofit tender process which is progressing. SSIP Funding was approved for this project in October 2021. The rollout of the LED light fittings commenced on the 20<sup>th</sup> of December 2021 and is ongoing.

## **1.8 Community Environmental Awareness Programmes**

## 1.8.1. Free Service to Dispose of Unused Medicines Properly (DUMP)

Unused or out of date medicine can pose a danger in the home and can also cause damage to the environment. Cork County Council in collaboration with Cork Kerry Community Healthcare is asking the public to use a free service to dispose of medicines safely over the next few weeks.

The free 'Dispose of Unused Medicines Properly' (DUMP) campaign is running from Monday March 14th until Friday April 22nd and will allow everyone to bring unused or out of date medicines to participating pharmacies to make sure they are disposed of properly. These medicines should never be put in the bin or flushed away as this poses a danger to children, pets, the environment, and our water systems.

Cork Kerry Community Healthcare has organised the DUMP campaign with pharmacists in Cork and Kerry with support from Cork County, Cork City and Kerry County Councils. Almost all pharmacies in Cork and Kerry are taking part in the campaign and are encouraging people to return unwanted or out of date medicines to them so that they can be disposed of safely and properly.

## 1.8.2. Clean Coasts Competition

Cork County Council have come together with Clean Coasts and Bus Éireann to bring: "Cork Harbour – Creating the Change", a youth art and visual media competition for young people between the ages of 11-19 tackling the issue of marine litter in the Cork Harbour area. The aim of the competition is to help promote the respectful treatment of Cork Harbour's coastal environments among young people who live in and enjoy the area. We are asking for students help to promote the message of taking your waste home with you to avoid negatively impacting the beach and its surrounding areas.

We are calling for young people situated near the Cork Harbour area to get creative and raise awareness of the marine litter problem through creating a poster and short-form video campaign that lets young people know why we all should clean up our rubbish before we leave the beach, why we should treat our coasts with respect and any solutions they may have to the problem.

The campaign should be targeted at the applicants' age, 11–19-year-olds, across County Cork asking them to be mindful of our natural environment and the impact that people's actions can have on coastal spaces.



The aim of the competition is for young people aged between 11-19 to design an A3 poster (11-15) or a short form video (15-19) and come up with a slogan which best encapsulates why young people should care about keeping the area of Cork Harbour clean.

Prizes will be rewarded for two different age brackets:

- 1. A poster and slogan competition for young people aged between 11-15
- 2. A visual media competition with a slogan for young people aged between 15-19.

Entries can be done alone or as part of a group with up to 5 participants permitted per group.

Further queries can be directed to Michelle Green CCC Environmental Awareness Office - <u>michelle.green@corkcoco.ie</u> or Maxim Kozachenko, Clean Coasts - <u>mkozachenko@eeu.antaisce.org</u>

### 1.8.3. School Gardens

The Mayor of the County of Cork, Cllr Gillian Coughlan and Cllr Tony Fitzgerald, the deputy Lord Mayor of Cork, joined together to launch the Cork Schools Garden Competition 2022. Sponsored by Cork County Council and Cork City Council and organised by Cork County Muintir na Tíre, the competition has a PRIZE FUND of over €5,000. The annual competition is open to all primary schools in Cork County and City who have a school garden or are in the process of developing one. Special guests at the launch included Eoghan and Oisín O'Mahony, representing Conna National School who were overall winners in the 2019 competition. Full competition details available at <u>www.muintircork.com</u> and the closing date for competition entry is Friday 15th April 2022.



### 1.8.4. Sustainable Gardening Workshop

The free online Sustainable Gardening course launched on 10th February last, proved so popular that a further 2 courses were arranged. All three courses booked out very quickly with 160 people in total participating across the county.

Horticulturist Aoife Munn is delivering this five-week course, which is lively, interactive and covers everything from pollinator planting, creating wildflower areas to growing vegetables and much more.

Feedback thus far has been very positive and we will certainly consider running further courses in the future.



### 1.8.5. Circular Fashion Workshops



Five secondary schools in Cork County will participate in a Circular Fashion workshop, funded by Cork County Council and the Regional Waste Management Office, including Midleton CBS and Coachford College.

In a world of fast fashion, the workshops will explore the true cost of our clothing, the complexities of the global fashion industry and the impact it has on both our planet and people. As the industry is now confirmed as one of the world's most significant contributors to climate change, students will explore ways we can transition and make sustainable fashion attainable. As young consumers often feel overwhelmed as to how they can join the sustainable fashion movement, Circular Fashion Ireland will navigate students through the world of sustainable fashion, via reuse and repair, sustainable brands, who to follow and how to avoid greenwashing. Equipping students with the information to aid conscious consumerism thus reduces their clothing's carbon footprint.

## 1.8.6. School Water Refill Station Competition

In 2020 the council's environmental awareness team ran a Schools Drinking Water Refill Station Competition and subsequently awarded 16 schools a drinking water refill station. At the time the top 5 scoring schools in each of the divisions were selected as winners. In the Southern Division we had two schools tied in 5<sup>th</sup> place bringing the total number of winners to 16.

The level of interest from schools was very high with **105** applications received in total including **30** from the North, **39** from the South and **36** from the West. Applications were assessed, by divisional area, based on the following criteria:

- demonstration of need
- potential to reduce single use plastics
- previous environmental measures implemented by the school
- commitment to raise awareness about the initiative in the school and in the community

Given the significant interest from schools in the competition and the quality of applications received we decided to award an additional 15 winners in 2021, i.e. five per Division as outlined below, bringing the total number of schools receiving water refill units to 31.

| Division | Municipal District | Name of School                  | Address 1        | Address 2                         |
|----------|--------------------|---------------------------------|------------------|-----------------------------------|
| West     | Bandon Kinsale MD  | Kilbrittain NS                  | Kilbritain       | Bandon                            |
| West     | West Cork MD       | Schull Community College        | Colla Road       | Schull                            |
| West     | West Cork MD       | Ahiohill National School        | Ahiohill         | Enniskeane                        |
| West     | West Cork MD       | Scoil na mBuachailli            | O Rahilly Street | Clonakilty                        |
| West     | Bandon Kinsale MD  | Kinsale Community School        | Ballincubby      | Kinsale                           |
| South    | Carrigaline MD     | Scoil Bhríde, Crosshaven        | Crosshaven       | Crosshaven                        |
| South    | Macroom MD         | Berrings National School        | Berrings         | Berrings                          |
| South    | Cobh MD            | Carrigtwohill Community College | Unit A2          | Fota Business Park, Carrigtwohill |
| South    | East Cork MD       | Scoil Íosagáin                  | Upper Aghada     | Midleton                          |
| South    | East Cork MD       | St. Colman's N.S                | Spital           | Cloyne                            |



| North | Fermoy MD         | Castletownroche National School | Close Road, Castletownroche, | Mallow   |
|-------|-------------------|---------------------------------|------------------------------|----------|
| North | Kanturk Mallow MD | St Mary's Secondary School      | Charleville                  | Cork     |
| North | Kanturk Mallow MD | Analeentha NS                   | Mourneabbey                  | Mallow   |
| North | Kanturk Mallow MD | Davis College                   | Summerhill                   | Mallow   |
| North | Fermoy MD         | Scoil Mhuire Ballyhooly         | Ballyhooly                   | Co. Cork |

## 1.8.7. Environmental Themed School Workshops

Cork County Council are currently funding a number of school workshops as part of our commitment to support schools on their Green Schools journey.

• Leave No Trace Ireland are now offering schools in County Cork an opportunity to participate in a live online workshop. The workshops will empower students to make the right decisions in the outdoors and give them the tools to tackle issues in their local community. Leave No Trace Ireland education is closely aligned to the national curriculum and these workshops are aligned with both the Litter and Waste and the Global Citizenship-Litter and Waste Green School Themes. The programme aims to facilitate children's learning by inspiring respect for and raising awareness of their natural environment. Schools interested in booking a 40 minute interactive session online should email training@leavenotraceireland.org



- Ditch the Disposables is an online workshop for secondary schools' addressing our throw away culture and the impact this has on both environmental pollution and climate change. Delivered by Voice Ireland, the workshop aims to provide teens with simple actions they can take within their own lives to reduce their consumption of disposables. Ditch the Disposables can be delivered via Zoom or in person, is 40 minutes long and is suitable for all year groups. Schools should contact <a href="mailto:abi@voiceireland.org">abi@voiceireland.org</a> to request a workshop.
- No Plastic. Period. Workshop is also delivered by Voice Ireland with the aim of tackling the huge environmental impact of disposable menstrual items by raising awareness of reusable alternatives. Menstrual items are the 5th most commonly littered product found on European beaches and a significant source of single use plastic, with a standard menstrual pad containing 90% plastic. No Plastic. Period. is an engaging and empowering workshop, which will address the themes of plastic waste, disposable and reusable menstrual items and promote awareness and increase knowledge on this important issue. This workshop is 40 minutes long and can be delivered via zoom or in person. It is suitable for all year groups and may fit well within an SPHE class. Schools should contact <u>abi@voiceireland.org</u> to request a workshop.

(03\_2022\_S)

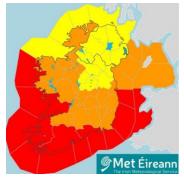
### 1.9 Major Emergency Management (MEM) Update

#### Inter-Agency Activities

A Site familiarisation visit took place at Carbery Foods, Ballineen on 2<sup>nd</sup> March 2022. This visit was attended by representatives from An Garda Síochána, Health Service Executive and Cork County Fire Service.

### Severe Weather Assessment Team (SWAT)

Following the notification of Orange/Red Weather Warnings from Met Eireann for Storm Eunice and Storm Dudley the SWAT and CMT convened twice daily in response to the event. Members of the SWAT also attended daily NDFEM/Met Eireann Weather Briefings during this period



Storm Eunice February 2022

(03\_2022\_S)

### **1.10** Controlled Burning

Cork County Council wishes to remind all land and property holders that it is illegal to cut, grub, burn or otherwise destroy, any vegetation growing on any land not then cultivated or in course of cultivation for agriculture or forestry between **1st March and 31st August** each year pursuant to the Wildlife Acts, 1976 and 2000.

Uncontrolled fires pose a danger to wildlife, property, infrastructure, the environment and potentially, human life. They can be a significant and prolonged draw on Cork County Council Fire Service resources and may compromise their ability to respond to other incidents such as road traffic collisions or domestic fires.

The burning of waste is an illegal practice and is an offence under the Waste Management Act, 1996, as amended, the Air Pollution Act, 1987 and the Waste Management (Prohibition of Waste Disposal by Burning) (Amendment) Regulations, 2020.

The previous exemption under the Waste Management (Prohibition of Waste Disposal by Burning) Regulations, which allowed farmers to dispose by burning untreated/uncontaminated wood, trees, trimmings, leaves, bushes or similar materials generated by agricultural practices has been extended for a further year by the Minister for the Environment. He has indicated that this year will be final extension!

In accordance with the regulations, a farmer must notify a local authority in advance of the intention to burn agricultural green waste. "Notice to Burn" forms may be obtained from the Councils anti-litter unit – email <u>antilitterunit@corkcoco.ie</u> or tel 021 4285417 (9am-5pm Mon-Fri) or alternatively call the 24-hour National Environmental Complaints Line on 1850 365 121.

In addition, a farmer must also notify the Fire Service by calling 999/112, prior to conducting a controlled burn. Note the emergency call centre will only accept calls from those who have complied with the requirements outlined in the preceding paragraph and are otherwise entitled to burn agricultural green waste.

Burning of such wastes arising from agricultural activities may only be undertaken as a final measure following the application of the following waste hierarchy:

- Waste arisings are reduced in accordance with best agricultural practice.
- Waste is reused where practicable.
- Waste is recycled through shredding and used as compost or wood chippings.
- Waste is salvaged for use as fuel where practicable.

(02\_2022\_N)

### 1.11 National Broadband Plan (NBP)-update Fibre Roll-out

### Fibre Roll-out

NBI rely on their website at <a href="https://nbi.ie/">https://nbi.ie/</a> to provide information on the roll-out of the National Broadband Contract and latest national progress is reported as:



The website does not provide progress at a county level or at the level of Deployment Areas. Approx. 67,000 premises across Cork County will benefit from access to high speed broadband constructed as part of the National Broadband Contract.

NBI are presently working in the Carrigaline, Midleton, Youghal and Rathmore (extends into Cork County) Deployment Areas.

An overview of planned NBI broadband roll-out activity across the county is captured from the <u>https://nbi.ie/where-are-we-working/</u> website and presented below.





Additionally, NBI provide the breakdown per Deployment area across the county as presented below.

| Deployment<br>Area | # Premises in<br>County Cork | Anticipated Date<br>For Connection | Status            |
|--------------------|------------------------------|------------------------------------|-------------------|
|                    | 4506                         | Available                          | Ready For Service |
| Carrigaline        | 1139                         | January 22                         | In Build          |
| Midleton           | 8273                         | March 22 - May 22                  | Build In Progress |
| Youghal            | 2233                         | May 22 - Oct 22                    | Build In Progress |
| Rathmore           | 2089                         | March 23 - May 23                  | Survey Underway   |
| Fermoy             | 3738                         | Jan 23 - Dec 24                    | Survey Underway   |

| Eyeries      | 1467 | Jan 23 - Dec 24    | Survey Planned |
|--------------|------|--------------------|----------------|
| Kanturk      | 3861 | Jan 23 - Dec 24    | Survey Planned |
| Kilcrohane   | 457  | Jan 23 - Dec 24    | Survey Planned |
| Lauragh      | 400  | Jan 23 - Dec 24    | Survey Planned |
| Tallow       | 831  | April 23 - June 23 | Survey Planned |
| Templemartin | 6116 | Jan 23 - Dec 24    | Survey Planned |

| Deployment<br>Area | # Premises in<br>County Cork | Anticipated Date<br>For Connection | Status         |
|--------------------|------------------------------|------------------------------------|----------------|
| Abbeyfeale         | 44                           | Jan 25 – Dec 26                    | Survey Pending |
| Ballingeary        | 837                          | Jan 25 – Dec 26                    | Survey Pending |
| Bantry             | 3748                         | Jan 25 – Dec 26                    | Survey Pending |
| Carriganimmy       | 4013                         | Jan 25 – Dec 26                    | Survey Pending |
| Charleville        | 2220                         | Jan 25 – Dec 26                    | Survey Pending |
| Clonakilty         | 5635                         | Jan 25 – Dec 26                    | Survey Pending |
| Dunmanway          | 4248                         | Jan 25 – Dec 26                    | Survey Pending |
| Grenagh            | 6125                         | Jan 25 – Dec 26                    | Survey Pending |
| Killavullen        | 3161                         | Jan 25 – Dec 26                    | Survey Pending |
| Kinsale            | 3355                         | Jan 25 – Dec 26                    | Survey Pending |
| Meelin             | 2003                         | Jan 25 – Dec 26                    | Survey Pending |
| Mitchelstown       | 1588                         | Jan 25 – Dec 26                    | Survey Pending |
| Schull             | 2263                         | Jan 25 – Dec 26                    | Survey Pending |
| Skibbereen         | 3593                         | Jan 25 – Dec 26                    | Survey Pending |

NBI continue to operate a dedicated e-mail service at <u>reps@nbi.ie</u> for Elected Representative queries and news items are published at <u>https://nbi.ie/news/latest/</u>. NBI advise of issuing news items direct to relevant Elected Representatives.

NBI awareness campaigns continue with outdoor signage, social media and leaflet drops targeted at active areas of deployment. NBI have a number of mobile publicity kiosks travelling throughout the country and such kiosks operated in Carrigaline, Midleton and Youghal.

In May 2021, the Department approved NBI's Remedial Plan for 2021 to reflect revised targets for the year taking into account delays encountered due to the pandemic and challenges around programme ramp up and network rollout. The Remedial Plan for 2021 envisaged almost 60,000 premises passed by the end of December 2021.

### **Broadband Connection Points**

A total of 21 BCP's are now completed across the county and are operational, subject to Covid-19 restrictions. Remote working is being accommodated at BCP's.

The council continues to support the activation of Broadband Connection Points (BCPs). Many of the BCP's are now benefitting from Town and Village funding support and availing of grant funding to purchase furniture and fittings to enhance remote working opportunities.

The BCP's that are now operational are categorized by MD as follows:

- Bandon-Kinsale MD
  - o Clogagh Community Hall and Riverstick Community Centre
- Cobh MD
  - o Whitechurch Community Centre
- Fermoy MD
  - o Ballindangan Community Centre, T.O Park Community & Sports Centre and Castlelyons Community Centre
- Kanturk-Mallow MD
  - o Glash School Community Centre, Laharn Heritage Centre and The Old Schoolhouse, Dromina
- Macroom MD
  - o Aghabullogue Community Centre, Aubane Community Centre, Ballydaly Community Hall, Courtbrack Community Centre and Ionadh Áise, Renaniree
- East Cork MD
  - o Inch Community Centre
- West Cork MD
  - Bere Island Heritage Centre, Castletownkenneigh Community Centre, Coláiste Phobal Cléire, Lisavaird Community Centre, Mealagh Valley Community Centre and Sherkin Island Community Hall and Caheragh Community Centre.

NBI are working towards all remaining BCP's being operational by end of 1<sup>st</sup> quarter of 2022. The list and status of remaining BCP's is set out in the table below.

| BCP Name                      | Division | Cork MD      | Present Status             |
|-------------------------------|----------|--------------|----------------------------|
| The Old Mill, Castletownroche | North    | Fermoy MD    | Installation in progress   |
| Glengarriff Community Centre  | West     | West Cork MD | Awaiting Commencement Date |

#### WiFi4EU

Under the WiFi4EU initiative, the European Commission wishes to promote free Wi-Fi connectivity for citizens and visitors in public spaces such as parks, squares, public building, libraries, health centres, and museums across Europe through the installation of state-of-the-art Wi-Fi equipment in the centres of community life.

County Council secured 4 vouchers under the WiFi4EU award procedures and each of these vouchers supports EU funded infrastructural investment. There is an additional commitment from the Irish Government to match fund the EU investment. Accordingly, the combined EU and Irish Government grant associated with the WiFi4EU scheme is up to a maximum of €120,000.

Cork County Council has appointed Paradyn to undertake deployment of access points across the county and a delivery programme is being formulated.

It is a condition for the drawdown of funding by Cork County Council that all infrastructure is operational, and other rules of the initiative are fully observed by August 2022.

(02\_2022\_N)

# 2. Part 2 Work Programme Reports for Q4 2021

(DATA IS UP TO THE END OF Q4 UNLESS OTHERWISE STATED)

# 2.1 Fire & Building Control

### 2.1.1 Fire Operations

| Fire   |           |           |           |                          |
|--|-----------|-----------|-----------|--------------------------|
|  | Q1        | Q2        | Q3        | Q4                       |
| Total number of turnouts to fires                            | 295       | 275       | 312       | Q4 year end data not yet |
| Average of turnout times                                     | 04:35mins | 04:48mins | 04:41mins | available                |
| Average of response times                                    | 14:39mins | 14:33mins | 14:05mins |                          |
| % of calls with a response time of less than 10 minutes      | 32.57%    | 40.33%    | 38.15%    |                          |
| % of calls with a response time of between 10 and 20 minutes | 46.36%    | 41.98%    | 43.33%    |                          |
| % of calls with a response time greater than 20 minutes      | 21.07%    | 17.69%    | 18.52%    |                          |
| Total number of turnouts to non-fire emergencies             | 177       | 193       | 282       | Q4 year end data not yet |
| Average of turnout times                                     | 04:49mins | 04:56mins | 04:43mins | available                |
| Average of response times                                    | 14:38mins | 12:55mins | 12:59mins |                          |
| % of calls with a response time of less than 10 minutes      | 35.98%    | 39.66%    | 42.42%    |                          |
| % of calls with a response time of less than 20 minutes      | 48.17%    | 51.40%    | 44.32%    |                          |
| % of calls with a response time greater than 20 minutes      | 15.85%    | 8.94%     | 13.26%    |                          |

### 2.1.2 Fire Safety Certificates(FSC)/Commencement Notices/Disability Access Certificates(DAC)

**Number of Fire Certificates** received and Decided (Granted, Granted with conditions or Refused during the quarter) *Includes:* Fire safety Certificates, Revised Fire Safety Certificates and Regularisation Certificates

| Fire Safety Certificates (FSC) |  |    |  |  |
|--------------------------------|--|----|--|--|
| Month                          | Month No. Fire Certificates received No. Fire Certificates dec |    |  |  |
| Jan-21                         | 16   | 29 |  |  |
| Feb-21                         | 16   | 12 |  |  |
| Mar-21                         | 30   | 19 |  |  |
| Q1 Total                       | 62   | 60 |  |  |
| Apr-21                         | 33   | 13 |  |  |

|           | Fire Safety Certificates (FSC) |                               |  |  |  |  |  |  |  |  |
|-----------|--------------------------------|-------------------------------|--|--|--|--|--|--|--|--|
| Month     | No. Fire Certificates received | No. Fire Certificates decided |  |  |  |  |  |  |  |  |
| May-21    | 41                             | 29                            |  |  |  |  |  |  |  |  |
| Jun-21    | 37                             | 33                            |  |  |  |  |  |  |  |  |
| Q2 Total  | 111                            | 75                            |  |  |  |  |  |  |  |  |
| Jul-21    | 35                             | 38                            |  |  |  |  |  |  |  |  |
| Aug-21    | 26                             | 34                            |  |  |  |  |  |  |  |  |
| Sep-21    | 23                             | 18                            |  |  |  |  |  |  |  |  |
| Q3 Total  | 84                             | 90                            |  |  |  |  |  |  |  |  |
| Oct-21    | 16                             | 24                            |  |  |  |  |  |  |  |  |
| Nov-21    | 36                             | 17                            |  |  |  |  |  |  |  |  |
| Dec-21    | 23                             | 22                            |  |  |  |  |  |  |  |  |
| Q4 Total  | 75                             | 63                            |  |  |  |  |  |  |  |  |
| Ytd Total | 332                            | 288                           |  |  |  |  |  |  |  |  |

|   | Commencement Notices                                     |  |  |  |  |  |  |  |  |
|---|--|--|--|--|--|--|--|--|--|
| Iumber of Valid Commencement Notices and 7 Day Notices received during the quarter. |  |  |  |  |  |  |  |  |  |
| Month   | No. of Commencement Notices and 7 Day Notices made valid |  |  |  |  |  |  |  |  |
| Jan-21  | 72   |  |  |  |  |  |  |  |  |
| Feb-21  | 122  |  |  |  |  |  |  |  |  |
| Mar-21  | 227  |  |  |  |  |  |  |  |  |
| Q1 Total  | 421  |  |  |  |  |  |  |  |  |
| Apr-21  | 158  |  |  |  |  |  |  |  |  |
| May-21  | 147  |  |  |  |  |  |  |  |  |
| Jun-21  | 132  |  |  |  |  |  |  |  |  |
| Q2 Total  | 437  |  |  |  |  |  |  |  |  |
| Jul-21  | 105  |  |  |  |  |  |  |  |  |
| Aug-21  | 117  |  |  |  |  |  |  |  |  |

| Sep-21    | 125  |  |
|-----------|------|--|
| Q3 Total  | 347  |  |
| Oct-21    | 103  |  |
| Nov-21    | 80   |  |
| Dec-21    | 54   |  |
| Q4 Total  | 237  |  |
| Ytd Total | 1442 |  |

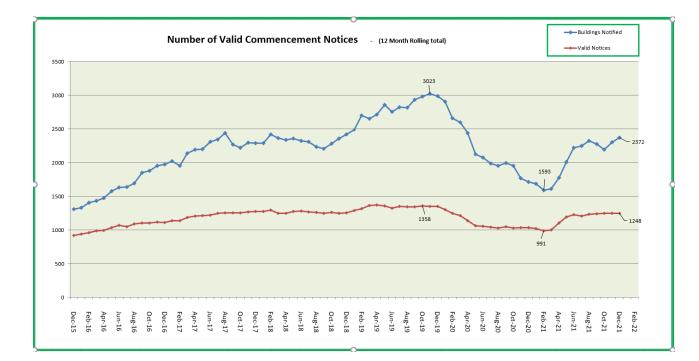
### **Disability Access Certificates (DAC)**

Number of Access Certificates received and Decided (granted, Granted with conditions or Refused during the quarter)

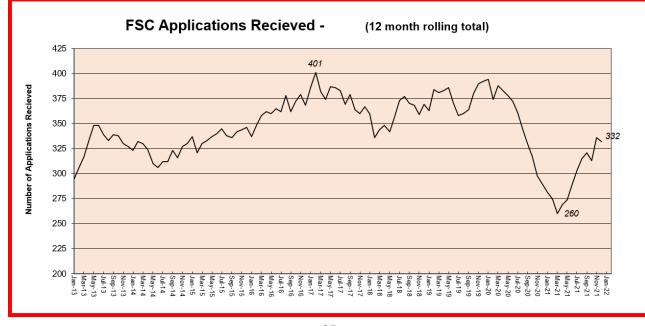
Includes: Disability Access Certificates and Revised Disability Access Certificates.

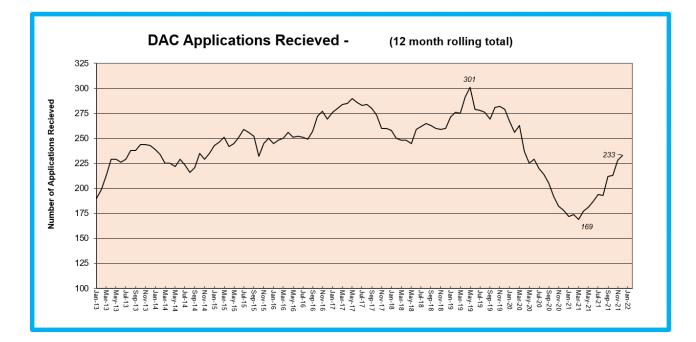
| Month    | No. Access Certificates received | No. Access Certificates decided |  |  |  |
|----------|----------------------------------|---------------------------------|--|--|--|
| Jan-21   | 13                               | 13                              |  |  |  |
| Feb-21   | 12                               | 13                              |  |  |  |
| Mar-21   | 23                               | 15                              |  |  |  |
| Q1 Total | 48                               | 41                              |  |  |  |
| Apr-21   | 19                               | 15                              |  |  |  |
| May-21   | 26                               | 17                              |  |  |  |
| Jun-21   | 25                               | 26                              |  |  |  |
| Q2 Total | 70                               | 58                              |  |  |  |
| Jul-21   | 23                               | 22                              |  |  |  |
| Aug-21   | 13                               | 25                              |  |  |  |
| Sep-21   | 23                               | 17                              |  |  |  |
| Q3 Total | 59                               | 64                              |  |  |  |

| Oct-21    | 15  | 18  |
|-----------|-----|-----|
| Nov-21    | 23  | 21  |
| Dec-21    | 18  | 8   |
| Q4 Total  | 56  | 47  |
| Ytd Total | 233 | 210 |



|                 |         |           |            |       |       |       |       |             |             |             |             |           |           | 1     | -   |
|-----------------|---------|-----------|------------|-------|-------|-------|-------|-------------|-------------|-------------|-------------|-----------|-----------|-------|-----|
|                 |         | Buildings | - Per Mont | h     |       |       |       |             |             |             | Notices - S | Submitted | Per Month | 1     |     |
|                 |         | 1         |            |       |       |       |       |             |             |             |             | 1         |           |       |     |
|                 | 2015    | 2016      | 2017       | 2018  | 2019  | 2020  | 2021  |             | 2015        | 2016        | 2017        | 2018      | 2019      | 2020  | 20  |
| January         | 62      | 87        | 133        | 134   | 200   | 115   | 88    | January     | 50          | 70          | 94          | 93        | 128       | 82    | 7   |
| February        | 98      | 169       | 106        | 234   | 448   | 204   | 110   | February    | 67          | 91          | 90          | 110       | 137       | 83    | 5   |
| March           | 89      | 120       | 300        | 245   | 200   | 136   | 151   | March       | 63          | 88          | 136         | 88        | 133       | 96    | 1   |
| April           | 139     | 176       | 232        | 205   | 265   | 111   | 277   | April       | 87          | 95          | 117         | 120       | 126       | 54    | 13  |
| May             | 97      | 201       | 209        | 235   | 376   | 59    | 292   | May         | 74          | 111         | 117         | 146       | 137       | 59    | 14  |
| June            | 118     | 174       | 284        | 250   | 151   | 106   | 318   | June        | 86          | 121         | 130         | 134       | 101       | 95    | 13  |
| July            | 168     | 176       | 208        | 195   | 262   | 170   | 200   | July        | 121         | 99          | 127         | 112       | 138       | 124   | 10  |
| August          | 111     | 168       | 266        | 189   | 181   | 149   | 226   | August      | 70          | 111         | 116         | 112       | 104       | 90    | 1   |
| September       | 152     | 305       | 132        | 103   | 221   | 258   | 205   | Septembe    | 88          | 106         | 106         | 91        | 93        | 119   | 12  |
| October         | 138     | 170       | 124        | 197   | 245   | 205   | 128   | October     | 102         | 98          | 95          | 112       | 123       | 98    | 10  |
| November        | 66      | 139       | 211        | 287   | 329   | 144   | 252   | Novembe     | 66          | 81          | 95          | 81        | 73        | 82    | 8   |
| December        | 69      | 89        | 82         | 145   | 111   | 57    | 125   | December    | 46          | 43          | 52          | 57        | 55        | 52    | 5   |
|                 | 1,307   | 1,974     | 2,287      | 2,419 | 2,989 | 1,714 | 2,372 |             | 920         | 1,114       | 1,275       | 1,256     | 1,348     | 1,034 | 1,2 |
|                 |         |           |            |       |       |       |       |             |             |             |             |           |           |       |     |
| Buildings - Per | Quarter |           |            |       |       |       |       | Notices - S | Submitted F | Per Quarter |             |           |           |       |     |
|                 | 2015    | 2016      | 2017       | 2018  | 2019  | 2020  | 2021  |             | 2015        | 2016        | 2017        | 2018      | 2019      | 2020  | 20  |
| Quarter 1       | 249     | 376       | 539        | 613   | 848   | 455   | 349   | Quarter 1   | 180         | 249         | 320         | 291       | 398       | 261   | 22  |
| Quarter 2       | 354     | 551       | 725        | 690   | 792   | 276   | 887   | Quarter 2   | 247         | 327         | 364         | 400       | 364       | 208   | 43  |
| Quarter 3       | 431     | 649       | 606        | 487   | 664   | 577   | 631   | Quarter 3   | 279         | 316         | 349         | 315       | 335       | 333   | 34  |
| Quarter 4       | 273     | 398       | 417        | 629   | 685   | 406   | 505   | Quarter 4   | 214         | 222         | 242         | 250       | 251       | 232   | 2   |





# 2.2 Civil Defence

The following provides detail on both the operational and training activities of Civil Defence groups over the past 3 months.

### Total Cork North/East Civil Defence Volunteer Hours for Operational Activities

### December 2021 = 423 hrs

- IBTS Clinic Mallow 4 days -16 vol for 5 hours each
- Missing person search and Recovery 12 Volunteers for 13 Hours each
- 2 Days HSE POP up vaccination centre Mallow Primary health care centre 6 volunteers 8 hours each
- Doctors surgery vaccination centre Red house surgery 2 volunteers for 4 hours each
- Collect pension for elderly person -1 vol for 1 hour
- Deliver Christmas hampers to Staff working in ICU units on Christmas day donated by Heroes Aid Nationally 3 vol for 1 hour
- 15<sup>th</sup> Missing person in Carrigaline
- Christmas Concert and Family day in Mallow Castle Ambulance First Aid Cover 5 volunteers for 5 hours
   each
- Attended 30 year old memorial in Buttevant for EX Civil Defence Member who died during duty out foreign in the army. 4 volunteers for 2 hours each



Deliver Christmas hampers to Staff working in ICU units on Christmas day donated by Heroes Aid Nationally

### January 2022 = 37 hour

- IBTS Clinic Mitchelstown 3 volunteers
- Missing person search Galtymór Mitchelstown 12 Volunteers



- **February 2022 = 105 hours** 
  - IBTS Clinic Mallow 7 days -21 vol for 5 hours each Charleville, Mitchelstown and Fermoy
  - Standby Phone call from Joe Moore Superintendent from Macroom Garda Station for weather warning if required

### Total Cork North/East Civil Defence Volunteer Hours Training

- > December 2021
- 1 Volunteer commenced Swift Water Technician instructor course ongoing.
- Multi Skill weekly training for all volunteers on every Wednesday evening. 19.30/2130 12 to 15 Volunteers normally.
- EFR course on a weekly basis 2 Hours each night. 9 students.
- Pump Drill monthly training began for 14 Students with local Fire Service station officer.
- EMT New students course ongoing existing EMT sitting on course for refresher.
- Standby storm Bella 17 volunteers for 24 hours.
- Drone training



North/East Pump Drill Training

### January 2022

• Online Drone Operator Training

#### February 2022

- 1 Volunteer Swift Water Technician instructor course ongoing.
- Multi Skill weekly training for all volunteers commenced 2<sup>nd</sup> February and on every Wednesday evening going forward 19.30/21.30 12 to 15 Volunteers normally.
- EFR course on a weekly basis commenced in February for 2 Hours each night. 7 students.
- Pump Drill monthly training began for 14 Students with local Fire Service station officer.
- EMT New students course ongoing existing EMT sitting on course for refresher.
- 8 Students Completed Missing Person search responder course.
- Mx Map search software training for 5 trained operator 2 hours.
- 5 students completed Marine Band VHF course Kinsale.
- 9 Volunteers Completed a 2<sup>nd</sup> Missing Person search Course in Mallow
- Rescue 3 Swiftwater and Flood First Responder Training provided to Cork Northeast volunteers: 7 x Volunteers



Rescue 3 Swiftwater and Flood First Responder Training provided to Cork Northeast volunteers

## 2.3 Water

## 2.3.1 Public Drinking Water Monitoring Program 2021:

### Covid-19 update:

On 30<sup>th</sup> March 2020 last Irish Water, in consultation with the Environmental Protection Agency, instructed that regulatory and operational monitoring of public drinking water and waste water systems cease and it was restarted on 5<sup>th</sup> May 2020. Usual practices such as sampling in people homes have however remained suspended and the Laboratory service, working with Water Services have identified over 200 new water sampling locations at public locations across the county to allow monitoring to be undertaken. Given current circumstances at time of writing, the laboratory services do not foresee any impact on the planned public water supply sampling programme in 2021.

| No of Public drinking<br>water supplies | No of samples<br>scheduled for 2021 | No of samples taken<br>by end-Q4 2021 | No of parameters scheduled<br>for analysis in 2021 | No of parameters analysed<br>by end-Q4 2021 | % of parameters Compliant with Drinking<br>Water Standards by end-Q4 2021 |  |
|---|-------------------------------------|---------------------------------------|--|---|---|--|
| 165                                     | 979*                                | 1,164                                 | 17,136*  | 21,158                                      | 99.4  |  |
| Q4/2020                                 | 907                                 | 1,183                                 | 15,855   | 25,763                                      | 99.6%   |  |

\*subject to revision based additional tasks monitoring tasks assigned by Irish Water

Under the terms of our Service Level Agreement (SLA) with Irish Water, the Environment Directorate delivers an extensive sampling & testing programme in relation to public drinking water supplies. Summary data on progress against overall targets is given below. It is not currently possible to break this data down by Municipal District.

Detailed information on individual water supplies can be found at <u>https://www.water.ie/water-supply/water-quality/</u>.

## 2.3.2 Private Drinking Water Compliance Monitoring

#### Covid-19 update:

Having liaised with HSE/Tusla and other relevant bodies to review sampling operations and protocols, sampling at schools and crèches recommenced in September 2020, however sampling at Nursing Homes remains suspended until advised otherwise by HSE. Access to certain Small Private Supplies has been restricted in early 2021 with some Schools and Creches closed for some periods. On re-commencement of sampling in late Q1, priority was given to re-testing supplies which had issues, with many coming back into compliance. With re-opening and improved access, Quarters 3 and 4 saw increased sampling of Small Private Supplies and closing out of issues with problem supplies from 2020.

Sampling of Group Water Schemes has not been affected by Covid-19 restrictions with outdoor monitoring points accessible at all supplies.

| Private WS supply type | No of drinking<br>water<br>Private supplies | No of samples<br>scheduled for<br>2021 | No of samples<br>taken by end-Q4<br>2021 | No of parameters<br>scheduled for analysis in<br>2021 | No of parameters<br>analysed by end-Q4<br>2021 | % of parameters Compliant with<br>Drinking Water Standards up to end-Q4<br>2021 |
|------------------------|---|--|--|---|--|---|
| Private Group WS       | 25  | 50                                     | 69                                       | 950   | 1,238  | 95.6%   |
| Q4/2020                | 27  | 81                                     | 51                                       | 1,134   | 1,335  | 97.0%   |
| Small private supplies | 159*  | 200                                    | 210                                      | 3,600   | 3,638  | <mark>87.3%**</mark>  |
| Q4/2020                | 159*  | 220                                    | 220                                      | 3,080   | 3,883  | 95.3%   |

\*number stated is number of supplies scheduled to be monitored based on a risk assessment (e.g. schools, crèches, nursing homes, etc.). Approximately 400 Small Private Supplies in County

\*\* Significant number of retests on a small number of problem supplies in Q4 has skewed compliance data compared to 2020.

### 2.3.3 Bathing Water Compliance Programme 2021

Note: Bathing Season monitoring extends from mid-May to mid-September. In addition to bathing water sampling and testing outlined below, the Water Quality Laboratory also undertakes environmental education activities as required by the Blue Flag rules. This year, due to probable restrictions on actual on-the-beach activities, laboratory staff assisted by a number of NGOs plan to engage with schools and hold webcasts live from the lab to engage with students on beach ecology, the operation of the laboratory and careers in science, with plans ongoing for a number of these sessions to also be held during 2021 Science Week in November.

In May, An Taisce announced that our Blue Flag beaches retained their flags and that two additional beaches have been awarded Blue Flag. Warren (Cregane) Strand regained its Blue Flag (last awarded a Blue Flag in 2013) while Inchydoney East Beach was awarded its first Blue Flag. The total number of beaches managed by Cork County Council is 29. An Taisce also announced the Green Coast Award beaches. All our existing Green Coast beaches retained their flags with the exception of Oysterhaven. As Oysterhaven did not achieve Excellent Status (the current status is Good), an application for a Green Flag award was not submitted as the minimum status required for Green Flag is Excellent. Inchydoney East beach is one of six sites in the country which has both a Blue Flag and Green Coast Award.

Below table outlines the planned bathing water monitoring programme for 2021, with the bathing water monitoring results for 2020 re-stated in section 2.1.3.1.

| Total No of beaches in<br>monitoring programme 2021 | No of samples scheduled for 2021<br>Bathing water Season (May – Sept) | No of samples taken 2021 | No. of compliant samples<br>E.Coli <500 AND | No of non-compliant samples 2021<br>E. coli > 500 OR |
|---|---|--------------------------|---|--|
|   |   |                          | I. Enterococci <100                         | I. Enterococci >100                                  |
| 29  | 181   | 190                      | 184   | 6  |
| By End – 2020                                       | 185   | 184                      | 171   | 13   |

Fountainstown beach had elevated E. Coli and I. Enterococci levels when sampled on the 25/05/21. The non-compliant samples were a result of a rainfall event. Following consultation with the HSE, a Prohibition Notice was erected on site on the 26/05/21. A repeat sample was taken on 26/05/21. This sample had a compliant level for I. Enterococci but non-compliant level for E. Coli. Following further consultation with the HSE, the Prohibition Notice was downgraded to an Advisory Notice on 28/05/21. Another repeat sample taken on the 31/05/21 demonstrated a return to excellent water quality and, on the advice of the HSE, the Advisory Notice was lifted on the 02/06/21.

Garryvoe beach had elevated E. Coli levels when sampled on the 25/05/21. This was due to a rainfall event. Following consultation with the HSE, a Prohibition Notice was erected on site on the 26/05/21. A repeat sample was taken on the 26/05/21. This sample was compliant with the regulatory limits. Following further consultation with the HSE, the Prohibition Notice was lifted on the 28/05/21.

Sandycove beach had an elevated I. Enterococci level when sampled on the 25/05/21. Following consultation with the HSE, a Prohibition Notice was issued on the 26/05/21. A repeat sample taken on the 26/05/21 was compliant with the regulatory limits and after further consultation with the HSE, the Prohibition Notice was lifted on the 28/05/21.

Coolmaine beach. A Prohibition Notice was issued on the 18/06/21 following notification by Irish Water of a Wastewater Infrastructure failure at Timoleague, and consultation with the HSE. A water sample taken on 21/06/21 demonstrated that water quality at Coolmaine beach was of Excellent quality. Following consultation with the HSE the Prohibition Notice was lifted on 23/06/21.

Shanagarry (Ardnahinch) beach returned a poor result for a sample taken on 1/9/21, with an Advisory notice issued on 2/9/21. A repeat sample taken on the 6/9/21 was compliant with the regulatory limits and after further consultation with the HSE, when results became available, the Advisory Notice was lifted on the 8/9/21.

| Municipal District | Identified Bathing water | 2021 Blue Flag Award | 2020 Blue Flag Award | 2019 Blue Flag Award | 2019<br>Bathing water<br>status<br>(2016-2019 results) | <b>2020</b><br>Bathing water status<br>(2017-2020 results) | 2021<br>Bathing water status* |
|--------------------|--------------------------|----------------------|----------------------|----------------------|--|--|-------------------------------|
| Bandon/Kinsale     | Coolmaine                | Not BF               | Not BF               | Not BF               | Good   | Good   | To be determined by EPA       |
|                    | Garrylucas               | Yes                  | Yes                  | Yes                  | Excellent  | Excellent  | To be determined by EPA       |
|                    | Garretstown              | Yes                  | Yes                  | Yes                  | Excellent  | Excellent  | To be determined by EPA       |
| Carrigaline        | Fountainstown            | Not BF               | Not BF               | Not BF               | Excellent  | Excellent  | To be determined by EPA       |
| East Cork          | Garryvoe                 | No                   | No                   | No                   | Sufficient   | Sufficient   | To be determined by EP/       |
|                    | Redbarn                  | Yes                  | Yes                  | Yes                  | Excellent  | Excellent  | To be determined by EPA       |
|                    | Youghal Claycastle       | Yes                  | Yes                  | No                   | Excellent  | Excellent  | To be determined by EPA       |
|                    | Youghal Front strand     | No                   | No                   | No                   | Good   | Good   | To be determined by EP/       |
| West               | Barleycove               | Yes                  | Yes                  | Yes                  | Excellent  | Excellent  | To be determined by EPA       |
|                    | Inchydoney West          | Yes                  | Yes                  | Yes                  | Excellent  | Excellent  | To be determined by EPA       |
|                    | Inchydoney East          | Yes                  | n/a                  | n/a                  | Excellent  | Excellent  | To be determined by EPA       |
|                    | Ownahincha               | Yes                  | Yes                  | Yes                  | Excellent  | Excellent  | To be determined by EPA       |
|                    | Tragumna                 | Yes                  | Yes                  | Yes                  | Excellent  | Excellent  | To be determined by EPA       |
|                    | Warren                   | Yes                  | No                   | No                   | Good   | Excellent  | To be determined by EPA       |

## 2.3.3.1 Bathing water quality status for Identified & Blue flag beaches

10 Identified Bathing waters attained Blue flag for the 2021 bathing season - Barleycove, Garretstown, Garrylucas, Inchydoney East, Inchydoney West, Owenahincha, Redbarn, Tragumna, Youghal Claycastle, Warren Cregane Strand.

\*The EPA is the sole arbiter of Bathing Water Status and this is based on 20 samples over 4 years, with results usually available in December. The status determined by the EPA, will form the basis for applications by the Council to An Taisce for Blue Flag status.

## 2.3.3.2 Bathing water quality status for Green Coast Awards & candidate beaches

| Municipal<br>District | Beach                   | 2021 Green Coast Award | 2020 Green Coast Award | 2019 Green Coast Award | <b>2019</b><br><b>Bathing water status</b><br>(2016-2019 results) | 2020<br>Bathing water status<br>(2017-2020 results) | 2021<br>Bathing water status* |
|-----------------------|-------------------------|------------------------|------------------------|------------------------|---|---|-------------------------------|
| Bandon/Kinsale        | Oysterhaven             | No                     | Yes                    | Yes                    | Excellent   | Good  | To be determined by EPA       |
| Carrigaline           | Rockybay                | Yes                    | Yes                    | Yes                    | Excellent   | Excellent   | To be determined by EPA       |
|                       | Fountainstown           | Yes                    | Yes                    | Yes                    | Excellent   | Excellent   | To be determined by EPA       |
| East Cork             | Ring Beach              | Yes                    | Yes                    | Yes                    | Excellent   | Excellent   | To be determined by EPA       |
|                       | Inch Beach              | Yes                    | Yes                    | Yes                    | Excellent   | Excellent   | To be determined by EPA       |
|                       | Shanagarry (Ardnahinch) | Yes                    | Yes                    | Yes                    | Excellent   | Excellent   | To be determined by EPA       |
| West Cork             | Ballyrisode             | Yes                    | Yes                    | Yes                    | Excellent   | Excellent   | To be determined by EPA       |
|                       | Cadogens                | Yes                    | Yes                    | Yes                    | Excellent   | Excellent   | To be determined by EPA       |
|                       | Cape Clear Is.          | No                     | No                     | No                     | Good  | Good  | To be determined by EPA       |
|                       | Galleycove              | Yes                    | Yes                    | Yes                    | Excellent   | Excellent   | To be determined by EPA       |
|                       | Garinish                | Yes                    | Yes                    | Yes                    | Excellent   | Excellent   | To be determined by EPA       |
|                       | Inchydoney East         | Yes                    | Yes                    | Yes                    | Excellent   | Excellent   | To be determined by EPA       |
|                       | Red strand              | Yes                    | Yes                    | Yes                    | Excellent   | Excellent   | To be determined by EPA       |
|                       | Dooneen                 | Yes                    | Yes                    | Yes                    | Excellent   | Excellent   | To be determined by EPA       |
|                       | Sherkin island          | Yes                    | Yes                    | Yes                    | Excellent   | Excellent   | To be determined by EPA       |

13 no. applications for Green Flag beaches submitted to An Taisce for the 2021 bathing season were awarded in June 2021.

\*The EPA is the sole arbiter of Bathing Water Status and this is based on 20 samples over 4 years, with results usually available in December. The status determined by the EPA, will form the basis for applications by the Council to An Taisce for Green Flag status.

## 2.3.4 Agricultural Inspection Program

| No of farm inspections<br>scheduled for 2021 | Municipal District | No of farm inspections<br>undertaken<br>1/1/2020 to 31/12/2020 | No of farm inspections<br>undertaken<br>1/1/2021 to 31/12/2021 | No of warning<br>letters sent | % of farms with<br>non compliances<br>detected | No. of Cross<br>reports to DAFM | % of farms with Cross<br>reports to DAFM |
|--|--------------------|--|--|-------------------------------|--|---------------------------------|--|
|  | Carrigaline        | 27   | 36   | 10                            | 28%  | 1                               | 3.7%                                     |
| 700  | Bandon/ Kinsale    | 67   | 82   | 22                            | 27%  | 0                               | 0  |
| (Numbers reduced                             | Macroom            | 69   | 70   | 21                            | 30%  | 2                               | 2.9%                                     |
| from previous years                          | Cobh               | 72   | 65   | 20                            | 31%  | 1                               | 1.5%                                     |
| due to Covid 19                              | East Cork          | 97   | 82   | 15                            | 18%  | 2                               | 2.4%                                     |
| restrictions which limit                     | Fermoy             | 98   | 134  | 40                            | 30%  | 2                               | 1.5%                                     |
| ability to do farm                           | Kanturk/ Mallow    | 106  | 143  | 35                            | 24%  | 3                               | 2.1%                                     |
| inspections).                                | West Cork          | 98   | 103  | 24                            | 23%  | 1                               | 1.0%                                     |
|  | Total              | 634  | 715  | 187                           | 26%  | 12                              | 1.7%                                     |

## 2.3.5 Septic Tank Inspection Program

|                           | No. of Septic Tank inspections scheduled for period <b>2021</b> | No. of Septic Tank<br>inspections undertaken for |                     |                    |                 |                       |
|---------------------------|---|--|---------------------|--------------------|-----------------|-----------------------|
|                           |   | period 1/1/2021 -                                | No of non-compliant | % non- compliances | No. of Advisory | No. of Advisory       |
| <b>Municipal District</b> |   | 31/12/2021                                       | systems identified  | identified         | Notices issued  | Notices Complied with |
| Carrigaline               | 5   | 5  | 2                   | 40%                | 2               | 0                     |
| Bandon/Kinsale            | 8   | 7  | 3                   | 43%                | 3               | 0                     |
| Macroom                   | 10  | 12   | 7                   | 58%                | 7               | 1                     |
| Cobh                      | 5   | 5  | 2                   | 40%                | 2               | 1                     |
| East Cork                 | 5   | 5  | 2                   | 40%                | 2               | 2                     |
| Fermoy                    | 8   | 8  | 5                   | 63%                | 5               | 1                     |
| Mallow/ Kanturk           | 8   | 8  | 8                   | 100%               | 8               | 0                     |
| West Cork                 | 12  | 12   | 9                   | 75%                | 9               | 3                     |
| Total                     | 61  | 62   | 38                  | 61%                | 38              | 8                     |

Septic tanks inspection programme for 2021 commenced on 1<sup>st</sup> June 2021. High non-compliance rate in Mallow/Kanturk area is not related to any specific issue.

## 2.3.6 Update on Septic Tank Inspection Program 2013 – 2020

|       | No. of Septic Tank inspections<br>scheduled for period <b>1/7/2013</b><br>to <b>31/12/2020</b> | No. of Septic Tank<br>inspections undertaken to<br><b>31/12/2020</b> | No of non-<br>compliant<br>systems identified | % non- compliances<br>identified | No. of Advisory Notices<br>issued | No. of Advisory Notices<br>Complied with by<br><b>31/12/2021</b> |
|-------|--|--|---|----------------------------------|-----------------------------------|--|
| Total | 624  | 638  | 352   | 55%                              | 352                               | 321  |

### 2.3.7 Update on Tracking of Compliance with Advisory Notices 2013 – 2020

| National Inspection Plan<br>Domestic Wastewater Treatment System Inspections |     |            | Numb       | Number of Advisory Notices Complied with in |             |            |           | Number of Advisory Notices<br>Not Complied with by<br>31/12/2021 |  |
|--|-----|------------|------------|---|-------------|------------|-----------|--|--|
| Dates of Inspections No of inspections                                       |     | >12 months | < 3 months | 4-6 months                                  | 7-12 months | >12 months | >6 months | >12 months   |  |
| 1/7/2013 - 31/12/2014  | 146 | 79         | 25         | 19  | 17          | 17         | 0         | 1  |  |
| 1/1/2015 - 31/12/2015  | 99  | 58         | 9          | 19  | 18          | 11         | 0         | 1  |  |
| 1/1/2016 - 31/12/2016  | 102 | 68         | 25         | 16  | 8           | 18         | 0         | 1  |  |
| 1/1/2017 - 31/12/2017  | 112 | 63         | 10         | 17  | 2           | 25         | 0         | 9  |  |
| 1/1/2018 - 31/12/2018  | 60  | 21         | 6          | 3   | 2           | 8          | 0         | 2  |  |
| 1/1/2019 - 31/12/2019  | 60  | 31         | 8          | 12  | 3           | 4          | 0         | 4  |  |
| 1/1/2020 - 31/12/2020  | 59  | 32         | 7          | 6   | 3           | 3          | 0         | 0  |  |

Notes;

- We continue to engage with all householders who have not yet complied fully with their Advisory Notices.
- There are 9 notices not complied with for 2017. 8 of these are in one location & are liaising with Irish Water re provision of public sewer.
- There are 4 notices not complied with for 2019. Covid 19 restrictions & householder concerns about having contractors in to carry out work has meant that works are not being completed as quickly as usual. We continue to engage with these householders.
- DWWTS inspections for 2020 only started in September 2020, Covid 19 restrictions are slowing down the rate at which works are being completed to comply with advisory notices.

## 2.3.8 DWWTS Grant Payments by Cork County Council (to 31/12/2021)

| Grant Scheme              | 2014     | 2015     | 2016     | 2017     | 2018     | 2019     | 2020                      | 2021                         |
|---------------------------|----------|----------|----------|----------|----------|----------|---------------------------|------------------------------|
| National Inspection Plan  | 2 Grants | 8 Grants | 9 Grants | 6 Grants | 3 Grants | 4 Grants | No Applications           | 1 Grant                      |
|                           | €3,151   | €17,185  | €18,282  | €15,031  | €6,867   | €7,177   |                           | €5,000                       |
| High Status Areas         | N/A      | N/A      | N/A      | N/A      | N/A      | N/A      | 1 Incomplete Application  | 2 applications submitted, &  |
|                           |          |          |          |          |          |          |                           | approved, works in progress  |
| Priority Areas for Action | N/A      | N/A      | N/A      | N/A      | N/A      | N/A      | 2 referrals to LAWPro for | 1 application submitted &    |
|                           |          |          |          |          |          |          | Approval.                 | approved, works in progress. |

Notes;

• Total of 32 DWWTS grants, worth €72,693, have been paid out since 2014, by Cork County Council.

• All grant payments have been recouped from Department of Housing, Local Government & Heritage.

• DWWTS inspections in 2020 only started in September, much later than previous years due to Covid 19, therefore this may have delayed grant applications in 2020.

• The grant schemes for High Status Areas, & Priority Areas for Action, were not available until 2020.

#### **Key Message**

Too much sludge in the tank is one of the reasons for non-compliance in over 50% of cases. Householders are encouraged to desludge their septic tanks using an authorized desludging contractor every 2-3 years. A list of local authorized desludging contractors is available from the Environment Directorate at Inniscarra.

### 2.3.9 Municipal Waste Water Sampling Program Summary

#### % Inspections completed to 31.12.21:

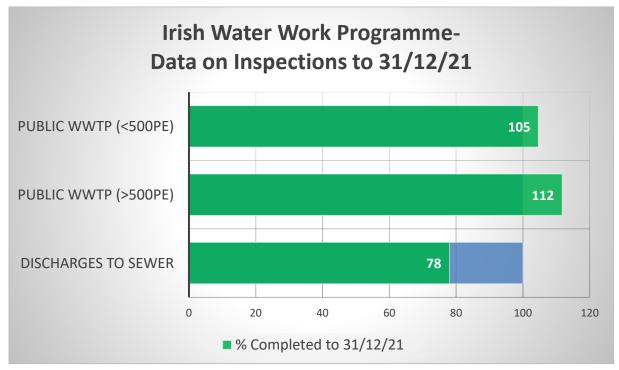


Figure 1: IW Work Programme- Inspections



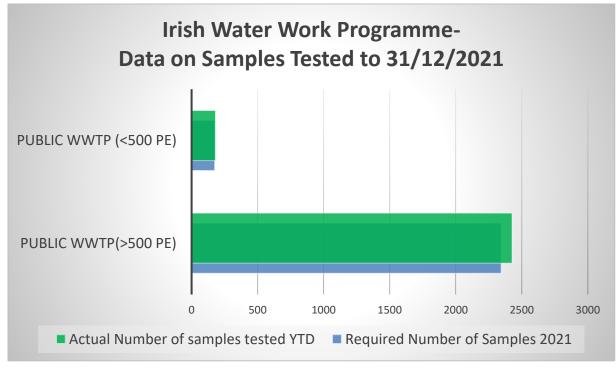


Figure 2: IW Work Programme – Samples

Under the terms of our Service Level Agreement (SLA) with Irish Water, the Environment Directorate delivers an extensive sampling & testing programme in relation to public waste water treatment systems. Summary data on progress against overall targets is given above. More information on individual municipal treatement plants can be found via the Irish Water website; <a href="https://www.water.ie/wastewater/compliance/">https://www.water.ie/wastewater/compliance/</a>. Compliance information for individual plants is available via the EPA's website at <a href="https://gis.epa.ie/EPAMaps/SewageTreatment">https://gis.epa.ie/EPAMaps/SewageTreatment</a>.

### 2.3.10 Trade Waste Water Discharge License Inspection Program – Discharges to water

| No. of S4 Inspectio<br>scheduled | ns     |     | nspect<br>2/202 |    | nderta | ken |  |
|----------------------------------|--------|-----|-----------------|----|--------|-----|--|
|                                  | Target | Q1  | Q2              | Q3 | Q4     | Σ   | S4 Sample Compliance 2021 YTD          |
| Carrigaline                      | 17     | 0   | 6               | 2  | 10     | 18  |  |
| Bandon-Kinsale                   | 27     | 4   | 3               | 11 | 6      | 24  | 8% Compliant                           |
| Macroom                          | 22     | 0   | 5               | 6  | 7      | 18  | Sample<br>42% Minor Non                |
| Cobh                             | 17     | 4   | 4               | 4  | 6      | 18  | 42% ■ Minor Non<br>Compliance          |
| East Cork                        | 21     | 4   | 1               | 14 | 6      | 25  |  |
| Fermoy                           | 14     | 0   | 2               | 8  | 7      | 17  | 50% Serious<br>Noncompliance           |
| Mallow-Kanturk                   | 40     | 1   | 8               | 22 | 9      | 40  | Noncompliance                          |
| West Cork                        | 47     | 2   | 13              | 9  | 10     | 34  |  |
| Total                            | 205    | 15  | 42              | 76 | 61     | 194 | Note: Compliance Assessment Q4 Pending |
| % Inspection plan completed      |        | 95% |                 |    |        |     |  |

#### Notes:

Section 4 (private discharges) programme has been significantly impacted by Covid. Many of the Licences scheduled for inspection visits relate to premises closed under national restrictions. Inspections have therefore focused more on operational controls and management rather than compliance samples. Our inspection plan is kept under continual review to reflect NPHET guidance.

Plan reviewed in Sept. 2021. High risk facilities (nursing homes, hospitals etc). removed from sampling plan. Some facilities scheduled for inspection remained closed.

### 2.4 Air & Noise

### **2.4.1.** Numbers of licenses under Air Pollutions Acts and related regulations

| Licence Type      | Municipal District | Q4 2020 | Q1 2021 | Q2 2021 | Q3 2021 | Q4 2021 | +/- on Q3 2021 |
|-------------------|--------------------|---------|---------|---------|---------|---------|----------------|
| Air Pollution Act | Bandon/Kinsale     | 1       | 1       | 1       | 1       | 1       | 0              |
| Licences          | Carrigaline        | 2       | 2       | 2       | 2       | 2       | 0              |
|                   | Macroom            | 1       | 1       | 1       | 1       | 1       | 0              |
|                   | Cobh               | 4       | 4       | 4       | 4       | 4       | 0              |
|                   | East Cork          | 0       | 0       | 0       | 0       | 0       | 0              |
|                   | Fermoy             | 0       | 0       | 0       | 0       | 0       | 0              |
|                   | Kanturk/Mallow     | 1       | 1       | 1       | 1       | 1       | 0              |
|                   | West Cork          | 1       | 1       | 1       | 1       | 1       | 0              |
|                   | TOTAL              | 10      | 10      | 10      | 10      | 10      | 0              |
| Solvent           | Bandon/Kinsale     | 5       | 5       | 5       | 5       | 5       | 0              |
| Regulation        | Carrigaline        | 1       | 1       | 2       | 3       | 3       | 0              |
| Certificates (Dry | Macroom            | 0       | 0       | 0       | 0       | 0       | 0              |
| Cleaners)         | Cobh               | 1       | 1       | 1       | 1       | 1       | 0              |
|                   | East Cork          | 3       | 4       | 4       | 4       | 3       | -1             |
|                   | Fermoy             | 4       | 4       | 4       | 4       | 3       | -1             |
|                   | Kanturk/Mallow     | 3       | 3       | 3       | 3       | 2       | -1             |
|                   | West Cork          | 3       | 3       | 3       | 3       | 3       | 0              |
|                   | TOTAL              |         |         |         |         |         |                |
| Deco Paint        | Bandon/Kinsale     | 5       | 5       | 5       | 4       | 5       | 1              |
| Regulation        | Carrigaline        | 3       | 3       | 3       | 3       | 3       | 0              |
| Certificates      | Macroom            | 1       | 1       | 1       | 1       | 2       | 1              |
| (spray painters)  | Cobh               | 2       | 1       | 1       | 1       | 2       | 1              |
|                   | East Cork          | 8       | 8       | 8       | 8       | 9       | 1              |
|                   | Fermoy             | 2       | 3       | 3       | 3       | 5       | 2              |

| Licence Type     | Municipal District | Q4 2020 | Q1 2021 | Q2 2021 | Q3 2021 | Q4 2021 | +/- on Q3 2021 |
|------------------|--------------------|---------|---------|---------|---------|---------|----------------|
|                  |                    |         |         |         |         |         |                |
|                  | Kanturk/Mallow     | 6       | 6       | 6       | 6       | 7       | 1              |
|                  | West Cork          | 5       | 6       | 6       | 6       | 6       | 0              |
|                  | TOTAL              | 32      | 33      | 33      | 32      | 39      | 7              |
| Petroleum Vapour | Bandon/Kinsale     | 4       | 4       | 4       | 6       | 11      | 5              |
| Certificates     | Carrigaline        | 6       | 6       | 6       | 6       | 6       | 0              |
|                  | Macroom            | 6       | 5       | 5       | 7       | 10      | 3              |
|                  | Cobh               | 7       | 7       | 7       | 8       | 8       | 0              |
|                  | East Cork          | 8       | 6       | 6       | 8       | 9       | 1              |
|                  | Fermoy             | 13      | 13      | 13      | 13      | 14      | 1              |
|                  | Kanturk/Mallow     | 6       | 4       | 5       | 7       | 7       | 0              |
|                  | West Cork          | 8       | 6       | 6       | 8       | 14      | 6              |
|                  | TOTAL              | 58      | 51      | 52      | 63      | 79      | 16             |

### 2.4.2. Inspections under Air Pollution Acts and related regulations

| No. Air Polluti | ion Act Inspections scheduled | No | inspectio | ns under | taken Y | D |                        |
|-----------------|-------------------------------|----|-----------|----------|---------|---|------------------------|
|                 | Target                        | Q1 | Q2        | Q3       | Q4      | Σ | APA Compliance Summary |
| Carrigaline     | 4                             | 0  | 2         | 0        | 2       | 0 | 0%                     |
| Bandon-Kinsale  | 2                             | 0  | 1         | 0        | 1       | 0 | No. Emissions          |
| Macroom         | 2                             | 0  | 1         | 0        | 1       | 0 | Compliant with         |
| Cobh            | 8                             | 0  | 4         | 0        | 4       | 0 | Licence                |
| Mallow-Kanturk  | 2                             | 0  | 1         | 0        | 1       | 0 | No. Emissions Non-     |
| West Cork       | 2                             | 0  | 1         | 0        | 1       | 0 | 100% Compliant with    |
| Total           | 20                            | 0  | 10        | 0        | 10      | 0 | Licence                |
| % Insp          | % Inspection plan completed   |    | •         | •        |         | • |                        |

| Year<br>2021 | No. of Inspections<br>Planned (Low Smoke Zone) * | Advisory<br>Letters <sup>1</sup> | Inspections<br>2021 | Non-<br>Compliances | Warning<br>Letters | Fines/<br>Enforcement Proceedings | % Overall Compliance level rel.<br>to inspections undertaken |
|--------------|--|----------------------------------|---------------------|---------------------|--------------------|-----------------------------------|--|
| Q1           | 0  | 0                                | 0                   | 0                   | 0                  | 0                                 | N/A  |
| Q2           | 0  | 0                                | 0                   | 0                   | 0                  | 0                                 | N/A  |
| Q3           | 0  | 0                                | 0                   | 0                   | 0                  | 0                                 | N/A  |
| Q4           | 20   | 0                                | 50                  | 2                   | 3                  | 0                                 | 96%  |
| Total        | 20   | 0                                | 50                  | 2                   | 3                  | 0                                 | 96%  |

2.4.3. Coal Regulations – Low Smoke Zone Inspection Program

#### **2.4.4.** Coal Regulations – Non-ban area Inspection Program

| Year<br>2021 | No. of Inspections<br>Planned (Non-Ban Area * | Advisory<br>Letters | Inspections<br>2021 | Non-<br>Compliances | Warning<br>Letters | Fines/<br>Enforcement Proceedings | % Overall Compliance level rel.<br>to inspections undertaken |
|--------------|---|---------------------|---------------------|---------------------|--------------------|-----------------------------------|--|
| Q1           | 0   | 0                   | 0                   | 0                   | 0                  | 0                                 | N/A  |
| Q2           | 0   | 0                   | 0                   | 0                   | 0                  | 0                                 | N/A  |
| Q3           | 0   | 0                   | 0                   | 0                   | 0                  | 0                                 | N/A  |
| Q4           | 40  | 0                   | 19                  | 0                   | 0                  | 0                                 | 100  |
| Total        | 40  | 0                   | 19                  | 0                   | 0                  | 0                                 | 100%   |

#### 2.4.5. Coal Regulations – Mobile/Multi-Agency Checkpoints

| Year<br>2021 | No. of Inspections<br>Planned * | Advisory<br>Letters | Inspections<br>2021 | Non-<br>Compliances | Warning<br>Letters | Fines/<br>Enforcement Proceedings | % Overall Compliance level rel.<br>to inspections undertaken |
|--------------|---------------------------------|---------------------|---------------------|---------------------|--------------------|-----------------------------------|--|
| Q1           | 0                               | 0                   | 0                   | 0                   | 0                  | 0                                 | N/A  |
| Q2           | 0                               | 0                   | 0                   | 0                   | 0                  | 0                                 | N/A  |
| Q3           | 0                               | 0                   | 0                   | 0                   | 0                  | 0                                 | N/A  |
| Q4           | 1                               | 0                   | 1                   | 0                   | 0                  | 0                                 | 100  |
| Total        | 1                               | 0                   | 1                   | 0                   | 0                  | 0                                 | 100%   |

\* Note: Coal Inspections occurs primarily in Q1 and Q4 each year i.e., during the heating season. Due the Covid-19 restrictions no physical site inspections or checkpoints were undertaken in Q1 of 2021. Monitoring of online solid fuel services and telephone calls to solid fuel operators has continued.

<sup>&</sup>lt;sup>1</sup> The term "Advisory Letters" relates to communications issued to identified fuel suppliers and retailers at start of heating season as part of our awareness campaign, or to householders in areas identified as having problems.

### *2.5.* Waste

### 2.5.1. Inspections 1st October – 31<sup>st</sup> December 2021

#### Note: Covid-19 Impacts Waste Enforcement

The Waste Enforcement Unit has had to adjust the way we carry out our work during the Covid-19 Emergency.

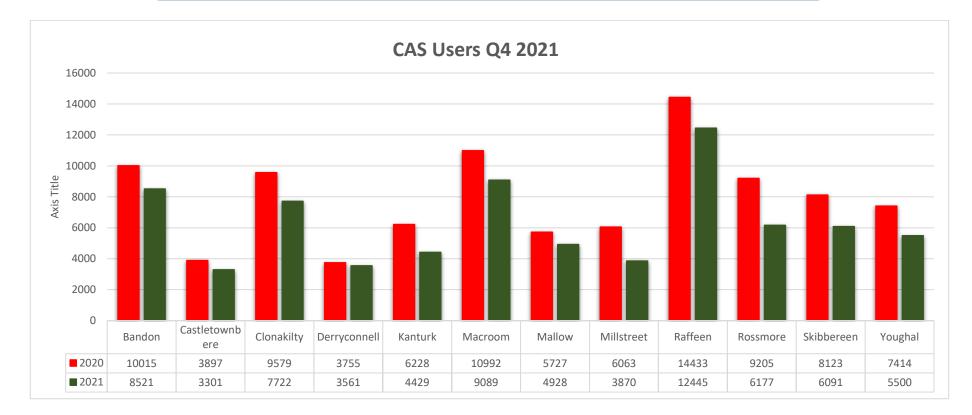
Cork County Council deployed enforcement personnel, wardens and officers, countywide during Covid-19 responding to litter and waste reports while adhering to HSE guidance.

|  |                     |             |      |              | Municipal I | District |                    |              |          |      |
|--|---------------------|-------------|------|--------------|-------------|----------|--------------------|--------------|----------|------|
|  | Bandon -<br>Kinsale | Carrigaline | Cobh | East<br>Cork | Fermoy      | Macroom  | Mallow-<br>Kanturk | West<br>Cork | Q4Totals | YTD* |
| Waste Facility Permit  | 1                   | 1           | 1    | 2            | 1           | 0        | 2                  | 7            | 15       | 79   |
| Waste Collection Permit  | 1                   | 0           | 0    | 3            | 1           | 1        | 2                  | 1            | 9        | 28   |
| Food Waste (includes domestic and commercial) <sup>1</sup>       | 0                   | 0           | 0    | 0            | 0           | 0        | 0                  | 0            | 0        | 85   |
| Unauthorised End Of Life Vehicle site                            | 0                   | 1           | 1    | 2            | 0           | 1        | 1                  | 2            | 8        | 44   |
| Producer Responsibility (WEEE/Tyres/Packaging/etc.) <sup>1</sup> | 0                   | 0           | 0    | 0            | 0           | 0        | 0                  | 0            | 0        | 196  |
| Complaint Investigation  | 24                  | 22          | 24   | 23           | 19          | 20       | 65                 | 34           | 231      | 1105 |
| Multi-Agency Operations  | 0                   | 1           | 0    | 2            | 0           | 0        | 0                  | 0            | 3        | 11   |
| Vehicle Checkpoints <sup>2</sup>                                 | 0                   | 0           | 1    | 0            | 0           | 6        | 5                  | 0            | 12       | 16   |
| Total  | 26                  | 25          | 27   | 32           | 21          | 28       | 75                 | 44           | 278      | 1564 |

\* YTD totals updated in February 2022

### 2.5.2. Civic Amenity Sites

| Zone | Location       | Material    | Tonnage | Tonnage | Tonnage | Tonnage | TOTAL    | TOTAL    |
|------|----------------|-------------|---------|---------|---------|---------|----------|----------|
|      |                |             | Q1 2021 | Q2 2021 | Q3 2021 | Q4 2021 | 2021     | 2020     |
|      | Castletownbere | Recyclables | 79.14   | 87.46   | 98.34   | 79.34   | 344.28   | 341.92   |
|      |                | Waste       | 76.16   | 70.25   | 96.42   | 70.08   | 312.91   | 328.21   |
|      | Clonakilty     | Recyclables | 195.81  | 217.70  | 222.06  | 207.41  | 842.98   | 927.75   |
| 1    |                | Waste       | 142.38  | 147.59  | 156.80  | 125.59  | 572.36   | 570.15   |
| 1    | Derryconnell   | Recyclables | 99.67   | 115.35  | 121.39  | 84.22   | 420.63   | 454.43   |
|      |                | Waste       | 104.95  | 127.16  | 132.70  | 88.59   | 453.40   | 551.53   |
|      | Skibbereen     | Recyclables | 81.14   | 75.46   | 86.53   | 85.22   | 328.35   | 324.40   |
|      |                | Waste       | 43.93   | 43.94   | 53.34   | 34.90   | 176.11   | 162.05   |
|      | Bandon         | Recyclables | 364.69  | 436.42  | 483.45  | 334.71  | 1,619.27 | 1,845.06 |
|      |                | Waste       | 239.80  | 256.84  | 242.96  | 197.14  | 936.74   | 1,029.64 |
| 2    | Macroom        | Recyclables | 301.56  | 331.58  | 315.26  | 262.48  | 1,210.88 | 1,330.00 |
| 2    |                | Waste       | 333.10  | 307.98  | 287.66  | 254.80  | 1,183.54 | 1,275.20 |
|      | Raffeen        | Recyclables | 685.03  | 945.54  | 854.90  | 658.78  | 3,144.25 | 5,457.36 |
|      |                | Waste       | 596.12  | 621.78  | 564.64  | 531.40  | 2,313.94 | 2,543.13 |
|      | Rossmore       | Recyclables | 309.83  | 452.43  | 452.48  | 359.86  | 1,574.60 | 1,654.14 |
| 2    |                | Waste       | 463.30  | 455.76  | 422.79  | 380.72  | 1,722.57 | 1,876.93 |
| 3    | Youghal        | Recyclables | 189.28  | 225.36  | 197.99  | 160.04  | 772.67   | 851.23   |
|      |                | Waste       | 309.62  | 307.44  | 293.11  | 241.34  | 1,151.51 | 1,203.14 |
|      | Kanturk        | Recyclables | 178.80  | 196.81  | 180.79  | 166.57  | 722.97   | 703.83   |
|      |                | Waste       | 192.08  | 186.16  | 181.40  | 196.48  | 756.12   | 847.06   |
| 4    | Mallow         | Recyclables | 195.17  | 255.76  | 203.83  | 176.80  | 831.56   | 829.07   |
|      |                | Waste       | 215.58  | 189.02  | 200.48  | 184.42  | 789.50   | 762.68   |
|      | Millstreet     | Recyclables | 202.72  | 146.30  | 142.64  | 146.37  | 638.03   | 651.14   |
|      |                | Waste       | 198.64  | 175.74  | 151.10  | 167.84  | 693.32   | 809.82   |



### 2.5.3. Decisions made Waste Facility Permit & Waste Cert of Registration Applications October 1<sup>st</sup> – 31<sup>st</sup> December

| Waste Facility Permit/       |                 | Municipal District |      |           |        |         |                 |           |  |  |  |  |  |  |  |
|------------------------------|-----------------|--------------------|------|-----------|--------|---------|-----------------|-----------|--|--|--|--|--|--|--|
| Certificates of Registration | Bandon -Kinsale | Carrigaline        | Cobh | East Cork | Fermoy | Macroom | Mallow- Kanturk | West Cork |  |  |  |  |  |  |  |
| Q1                           | 0               | 1                  | 3    | 0         | 0      | 2       | 1               | 0         |  |  |  |  |  |  |  |
| Q2                           | 0               | 0                  | 2    | 0         | 0      | 1       | 0               | 0         |  |  |  |  |  |  |  |
| Q3                           | 0               | 0                  | 0    | 0         | 0      | 0       | 2               | 1         |  |  |  |  |  |  |  |
| Q4                           | 0               | 0                  | 2    | 0         | 0      | 0       | 0               | 0         |  |  |  |  |  |  |  |
| 2021 Totals                  | 0               | 1                  | 7    | 0         | 0      | 3       | 3               | 1         |  |  |  |  |  |  |  |
| 2020 Totals                  | 1               | 2                  | 1    | 9         | 3      | 4       | 6               | 8         |  |  |  |  |  |  |  |

### 2.5.4. Bring sites

| Material      | Tonnage<br>Q1 2021 | Tonnage<br>Q2 2021 | Tonnage<br>Q3 2021 | Tonnage<br>Q4 2021 | Total<br>2021 | Total<br>2020 |
|---------------|--------------------|--------------------|--------------------|--------------------|---------------|---------------|
| Glass Bottles | 1,805.70           | 1,846.55           | 1,819.00           | 1,477.12           | 6,948.37      | 5,391.93      |
| Beverage Cans | 30.33              | 27.77              | 24.47              | 16.72              | 99.29         | 95.97         |
| Food Cans     | 32.52              | 30.03              | 26.88              | 16.42              | 105.85        | 111.35        |

#### 2.5.5. Litter Fines - Environment Directorate Litter Wardens ytd 2021\*

|                  |    | lss | ued |    |    | Cancelled |    |    |    | Pa | aid |    | Sen | t for P | rosecu | tion |
|------------------|----|-----|-----|----|----|-----------|----|----|----|----|-----|----|-----|---------|--------|------|
| MDC              | Q1 | Q2  | Q3  | Q4 | Q1 | Q2        | Q3 | Q4 | Q1 | Q2 | Q3  | Q4 | Q1  | Q2      | Q3     | Q4   |
| Carrigaline      | 2  | 3   | 1   | 1  | 0  | 0         | 0  | 0  | 1  | 1  | 4   | 1  | 0   | 0       | 0      | 0    |
| Bandon / Kinsale | 1  | 2   | 2   | 3  | 0  | 0         | 0  | 0  | 0  | 2  | 1   | 3  | 1   | 0       | 0      | 0    |
| Macroom          | 0  | 4   | 0   | 0  | 0  | 0         | 0  | 0  | 1  | 1  | 3   | 0  | 0   | 0       | 0      | 0    |
| Cobh             | 2  | 8   | 2   | 1  | 0  | 0         | 0  | 0  | 1  | 4  | 4   | 1  | 0   | 0       | 2      | 0    |
| East Cork        | 9  | 3   | 4   | 4  | 0  | 0         | 0  | 0  | 3  | 9  | 5   | 1  | 0   | 0       | 0      | 0    |
| Fermoy           | 3  | 2   | 1   | 1  | 0  | 0         | 0  | 0  | 2  | 1  | 0   | 0  | 0   | 0       | 0      | 0    |
| Kanturk / Mallow | 8  | 5   | 9   | 12 | 0  | 0         | 0  | 0  | 4  | 3  | 3   | 6  | 2   | 3       | 0      | 1    |
| West Cork        | 4  | 2   | 0   | 0  | 0  | 0         | 0  | 0  | 1  | 3  | 0   | 0  | 0   | 0       | 0      | 0    |
| TOTAL 2021       | 29 | 29  | 19  | 22 | 0  | 0         | 0  | 0  | 13 | 24 | 20  | 12 | 3   | 3       | 2      | 1    |
| TOTAL 2020       | 26 | 5   | 115 | 59 | 0  | 2         | 3  | 27 | 38 | 3  | 55  | 58 | 15  | 4       | 1      | 0    |

^ Includes fines issued by Municipal District staff

\*For data on fines issued by staff of other Municipal Districts see 2.5.7.

|  | Issued |    |     |    |  |  |  |  |  |
|--|--------|----|-----|----|--|--|--|--|--|
| Fine Category                                  | Q1     | Q2 | Q3  | Q4 |  |  |  |  |  |
| LW detection via patrol or report Section 3(1) | 27     | 17 | 17  | 22 |  |  |  |  |  |
| CCTV Section 3(2) b                            | 0      | 0  | 0   | 0  |  |  |  |  |  |
| Duties of Occupiers Section 6                  | 0      | 0  | 0   | 0  |  |  |  |  |  |
| Mobile outlets Section 15                      | 0      | 0  | 0   | 0  |  |  |  |  |  |
| Unauthorised Sign Section 19                   | 2      | 12 | 2   | 0  |  |  |  |  |  |
| TOTAL 2021                                     | 29     | 29 | 19  | 22 |  |  |  |  |  |
| TOTAL 2020                                     | 26     | 5  | 115 | 59 |  |  |  |  |  |

### 2.5.6. Litter Fines by Category - Environment Directorate Litter Wardens

### 2.5.7. Litter Fines - Municipal District Litter Wardens ytd 2021 \*

| MDC              |    | Issued |     |    |    | Cancelled |    |    | Paid |     |    |    | Sent for Prosecution |    |    |    |
|------------------|----|--------|-----|----|----|-----------|----|----|------|-----|----|----|----------------------|----|----|----|
| mbe              | Q1 | Q2     | Q3  | Q4 | Q1 | Q2        | Q3 | Q4 | Q1   | Q2  | Q3 | Q4 | Q1                   | Q2 | Q3 | Q4 |
| Carrigaline      | 0  | 0      | 0   | 0  | 0  | 0         | 0  | 0  | 0    | 0   | 0  | 0  | 0                    | 0  | 0  | 0  |
| Bandon / Kinsale | 0  | 0      | 0   | 0  | 0  | 0         | 0  | 0  | 0    | 0   | 0  | 0  | 0                    | 0  | 0  | 0  |
| Macroom          | 0  | 0      | 0   | 0  | 0  | 0         | 0  | 0  | 2    | 1   | 70 | 0  | 0                    | 1  | 1  | 0  |
| Cobh             | 8  | 111    | 13  | 10 | 2  | 2         | 2  | 2  | 2    | 109 | 6  | 2  | 2                    | 1  | 2  | 0  |
| East Cork        | 29 | 19     | 1   | 5  | 1  | 2         | 0  | 1  | 26   | 117 | 0  | 0  | 1                    | 0  | 1  | 0  |
| Fermoy           | 1  | 0      | 0   | 1  | 0  | 0         | 0  | 0  | 0    | 0   | 0  | 0  | 0                    | 0  | 0  | 0  |
| Kanturk / Mallow | 5  | 2      | 6   | 4  | 0  | 0         | 0  | 0  | 0    | 0   | 0  | 0  | 0                    | 0  | 0  | 0  |
| West Cork        | 0  | 0      | 0   | 0  | 0  | 0         | 0  | 0  | 0    | 0   | 0  | 0  | 0                    | 0  | 0  | 0  |
| TOTAL 2021       | 43 | 132    | 20  | 20 | 3  | 4         | 2  | 3  | 30   | 227 | 76 | 2  | 3                    | 2  | 4  | 0  |
| TOTAL 2020       | 26 | 5      | 115 | 59 | 0  | 2         | 3  | 27 | 38   | 3   | 55 | 58 | 15                   | 4  | 1  | 0  |
| *                |    |        |     |    |    |           |    |    |      |     |    |    |                      |    |    |    |

\*table updated in February 2022

| Туре                         | Q1  | Q2  | Q3  | Q4  | Total |
|------------------------------|-----|-----|-----|-----|-------|
| Waste - Litter               | 403 | 293 | 228 | 160 | 1084  |
| Waste - Non Litter           | 79  | 102 | 92  | 58  | 331   |
| Waste - Other                | 26  | 11  | 37  | 7   | 81    |
| Waste Water                  | 31  | 19  | 27  | 6   | 83    |
| Water & Agri                 | 80  | 70  | 60  | 46  | 256   |
| Air/Odour                    | 46  | 44  | 36  | 14  | 140   |
| Noise                        | 51  | 63  | 31  | 35  | 180   |
| Notifications to Burn        | 15  | 29  | 30  | 10  | 84    |
| Other Issues                 | 16  | 25  | 12  | 4   | 57    |
| Illegal Dumping Line         | 106 | 72  | 69  | 43  | 290   |
| Total excl Dumping Line 2021 | 747 | 656 | 553 | 340 | 2296  |
| Total excl Dumping Line 2020 | 478 | 861 | 705 | 408 | 2452  |

2.5.8. Anti Litter Unit & Other Environmental Complaints by Type

### 2.5.9. Anti Litter Unit & Other Environmental Complaints by MDC

|                |                     | Municipal District |      |           |        |         |                    |           |  |  |  |  |  |  |
|----------------|---------------------|--------------------|------|-----------|--------|---------|--------------------|-----------|--|--|--|--|--|--|
| Waste - Litter | Bandon -<br>Kinsale | Carrigaline        | Cobh | East Cork | Fermoy | Macroom | Mallow-<br>Kanturk | West Cork |  |  |  |  |  |  |
| Q1             | 63                  | 185                | 77   | 112       | 71     | 64      | 111                | 70        |  |  |  |  |  |  |
| Q2             | 58                  | 129                | 62   | 81        | 62     | 60      | 90                 | 114       |  |  |  |  |  |  |
| Q3             | 51                  | 102                | 39   | 78        | 64     | 60      | 84                 | 75        |  |  |  |  |  |  |
| Q4             | 39                  | 55                 | 16   | 48        | 44     | 32      | 64                 | 42        |  |  |  |  |  |  |
| 2021 Totals    | 211                 | 471                | 194  | 319       | 241    | 216     | 349                | 301       |  |  |  |  |  |  |
| 2020 Totals    | 197                 | 419                | 225  | 391       | 186    | 300     | 332                | 398       |  |  |  |  |  |  |

### 2.5.10. Anti Litter Unit Statistics

| Anti-Litter Unit Statistics 2021        | Q1    | Q2    | Q3    | Q4  | YTD    | Total<br>2020 |
|---|-------|-------|-------|-----|--------|---------------|
| Fly-tipping Complaint Investigations    | 498   | 384   | 280   | 336 | 1498   | 1321          |
| Fly-tipping Cleanup Jobs                | 235   | 241   | 168   | 215 | 859    | 989           |
| Fly-Tipping Units on Litter duty (Days) | 47    | 45    | 33    | 28  | 153    | 199           |
| Waste Collected (Tonnes)                | 108.9 | 103.2 | 58.40 | 25  | 295.50 | 208.19        |

### 2.5.11. Prosecutions (under WMA 1997)

|          |        | Municipal District |             |         |      |           |                 |           |  |  |  |  |
|----------|--------|--------------------|-------------|---------|------|-----------|-----------------|-----------|--|--|--|--|
| Q4       | Fermoy | Kanturk /Mallow    | Carrigaline | Macroom | Cobh | East Cork | Bandon/ Kinsale | West Cork |  |  |  |  |
| COMPLETE | 0      | 2                  | 0           | 0       | 0    | 0         | 0               | 0         |  |  |  |  |
| PENDING  | 1      | 8                  | 1           | 1       | 3    | 1         | 3               | 0         |  |  |  |  |
| TOTAL    | 1      | 10                 | 1           | 1       | 3    | 1         | 3               | 0         |  |  |  |  |

### 2.6. Veterinary & Food Safety

### 2.6.1. No. of Dog Licences issued

| Licence Type          | Carrigaline | Macroom | Cobh | East<br>Cork | Kanturk<br>Mallow | Fermoy | West<br>Cork | Bandon<br>Kinsale | Total No.<br>31/12/20 | Issued as at<br>21 | Total<br>2020 |
|-----------------------|-------------|---------|------|--------------|-------------------|--------|--------------|-------------------|-----------------------|--------------------|---------------|
| Ordinary Dog Licenses |             |         |      |              |                   |        |              |                   | 2                     | 7,612              |               |
|                       | 2925        | 3063    | 2842 | 3781         | 4499              | 3036   | 4361         | 3105              | An Post<br>18,731     | On Line<br>8881    | 30,699        |
| General Dog Licences  |             |         |      |              |                   |        |              |                   |                       | 69                 |               |
|                       | 5           | 18      | 0    | 6            | 11                | 7      | 10           | 12                | An Post               | CCC Office         | 81            |
|                       |             |         |      |              |                   |        |              |                   | n/a                   | 69                 |               |
| Life Time Licences    |             |         |      |              |                   |        |              |                   | 825                   |                    |               |
|                       | 101         | 92      | 66   | 109          | 137               | 65     | 123          | 132               | An Post<br>236        | On Line<br>589     | 655           |

Total Number of Stray Dogs Entering Pound /Surrendered /Seized for period: 1st Jan 2021 – 31st December 2021 : 156 Total No. Rehomed / Reclaimed:. 131 Total No. Euthanised:, 25 Please note not all returns are in yet for this Qtr ..

#### 2.6.2. No. of Dog Fines Issued

| Licence Type                 | Carrigaline | Macroom | Cobh | East Cork | Kanturk Mallow | Fermoy | West Cork | Bandon Kinsale | Total No. Issued as @<br>31/12/2021 | Total<br>2020 |
|------------------------------|-------------|---------|------|-----------|----------------|--------|-----------|----------------|-------------------------------------|---------------|
| Fines Issued                 | 15          | 25      | 2    | 12        | 20             | 61     | 17        | 25             | 177                                 | 293           |
| Section 16(1) notices issued | 38          | 43      | 39   | 50        | 61             | 40     | 57        | 47             | 375                                 | 725           |
| Prosecutions issued          | 12          | 8       | 1    | 4         | 22             | 21     | 1         | 8              | 77                                  | 31            |

| 2.6.3. | No. of Registered Do | g Breeding Establishments |
|--------|----------------------|---------------------------|
|--------|----------------------|---------------------------|

| Type of DBE               | Carrigaline | Macroom | Cobh | East Cork | Kanturk Mallow | Fermoy | West Cork | Bandon Kinsale | Total No . of Registered<br>Establishments as at 31/12/2021 | Total 2020 |
|---------------------------|-------------|---------|------|-----------|----------------|--------|-----------|----------------|---|------------|
| Commercial Dog Breeders   | 0           | 0       | 0    | 0         | 3              | 3      | 2         | 2              | 10  | 13         |
| Hunt/Harrier              | 1           | 4       | 0    | 3         | 3              | 5      | 0         | 4              | 20  | 20         |
| Boarding Kennels          | 0           | 1       | 1    | 0         | 2              | 1      | 2         | 0              | 7   | 7          |
| Charities                 | 0           | 0       | 0    | 0         | 0              | 0      | 0         | 0              | 0   | 0          |
| Total No. Establishments. | 1           | 5       | 1    | 3         | 8              | 9      | 4         | 6              | 37  | 40         |

### 2.6.4. Approved/Registered Food Premises

| Type of premises            | Cork City | Carrigaline | Macroom | Cobh | East Cork | Kanturk Mallow | Fermoy | West Cork | Bandon Kinsale | Total 31/12/21 | Total Year End 2020 |
|-----------------------------|-----------|-------------|---------|------|-----------|----------------|--------|-----------|----------------|----------------|---------------------|
| Slaughter houses (Active)   | 2         | 1           | 0       | 0    | 3         | 1              | 5      | 9         | 1              | 22             | 22                  |
| Slaughter houses (Inactive) | 0         | 0           | 0       | 0    | 0         | 2              | 1      | 3         | 1              | 7              | 7                   |
| Meat Manf. Premises         | 19        | 1           | 4       | 2    | 0         | 1              | 3      | 3         | 0              | 33             | 35                  |
| Reg'd Premises              | 0         | 0           | 2       | 2    | 2         | 2              | 1      | 1         | 0              | 10             | 11                  |
| Totals                      | 21        | 2           | 6       | 4    | 5         | 6              | 10     | 16        | 2              | 72             | 75                  |

### 2.6.5. Control of Horses

| Category                              | Carrigaline | Macroom | Cobh | East Cork | Kanturk Mallow | Fermoy | West Cork | Bandon Kinsale | Total as @<br>30/09/21 | Total<br>2020 |
|---------------------------------------|-------------|---------|------|-----------|----------------|--------|-----------|----------------|------------------------|---------------|
| Number of Stray Horses collected      | 0           | 2       | 9    | 0         | 7              | 4      | 2         | 0              | 24                     | 35            |
| Number Reclaimed                      | 0           | 2       | 0    | 0         | 5              | 1      | 0         | 0              | 8                      | 9             |
| Number Rehomed<br>(Rescues/Charities) | 0           | 0       | 10   | 0         | 2              | 1      | 2         | 0              | 15                     | 21            |
| Number Euthanised at Pound            | 0           | 0       | 0    | 0         | 0              | 0      | 0         | 0              | 0                      | 4             |
| Number to Sanctuaries                 | 0           | 0       | 0    | 0         | 0              | 1      | 0         | 0              | 1                      | 1             |
| No. at Pound 30/06/21                 | 0           | 0       | 0    | 0         | 0              | 0      | 0         | 0              | 0                      | 0             |
| No. Aborted Trips                     | 0           | 0       | 0    | 0         | 4              | 0      | 1         | 0              | 5                      | 4             |

\*Note: Total recoupment payable by DAFM to LAs for horses for collection to disposal from 1st Jan, 2015 is €375 (Circular 2 2014 - reduction of €75).

### 2.7. Climate Action & Energy

#### 2.7.1 Climate Action Regional Office (CARO), Atlantic Seaboard South

Cork County Council has been awarded the role of lead authority for the establishment and management of the Climate Action Regional Office (CARO) for the Atlantic Seaboard South Region, which consists of the administrative areas of Clare County Council, Cork City Council, Cork County Council, Kerry County Council and Limerick City & County Council. The Regional Office is responsible for coordinating the Local Authority (LA) response to climate change in the Region.

CARO has successfully coordinated the delivery of Climate Adaptation Strategies/Climate Change Action Plans by all local authorities to meet the statutory deadline of 30th September 2019. The CAROs continue to assist LAs in achieving their climate action targets and is currently working with constituent LAs in developing guidelines for the implementation of actions identified in their respective Adaptation Strategies.

An update of some of the key recent actions of the CARO is as follows:

- CARO has commenced work under the 2022 CARO Work Plan which has been developed and agreed with the Department of the Environment, Climate and Communications
- Climate Action Regional Office, Atlantic Seaboard South Region, transitioned all its meetings physical meetings to video conferencing during COVID 19. The use of this
  capability for business continuity has had the added benefit of reducing the carbon footprint associated with business travel and provides a model for future business
  transaction.
- A number of regional and national projects are being progressed:
  - CARO is currently progressing a project for the development of a Guidance document on the energy efficient operation of Local Authority Municipal buildings. This is due for completion in Q2 2022
  - An ongoing project on the development of guidance for Local Authorities in adapting Regional and Local Roads to climate change is being led by CARO. The initiative aims to provide direction in the operation and maintenance of the road network in the face of emerging climate risks and in the provision of a resilient road network, thereby reducing the risk of damage and loss of function. The Department of Transport has recently provided a grant allocation of €200,000 to CARO to progress the development of Guidance documentation for the climate adaptation of Regional and Local Roads. A National Working Group has been established to assist with the project. The estimated completion date for the Project is late 2022. The Project is progressing with literature review recenty complete and the consultation stages ongoing.
  - CARO are developing a Climate Action Information Note for Local Authority Housing Departments for their Tenants. The Information Note will assist Local Authority Housing Departments in disseminating practical advice in terms of both climate adaptation (i.e. dealing with extreme weather events) and mitigation (i.e. energy efficient household operation) to their tenants. This Project will be completed in Q1 2022.
  - To encourage the uptake of the Department of Agriculture, Food and the Marine (DAFM) Woodland Creation on Public Lands Scheme, CARO established a Working Group with representatives from LAs nationally, DAFM and Teagasc to develop an FAQ Guidance document for Local Authorities on the delivery of

woodland creation projects. This Guidance Document together with procurement templates have been finalised, approved by CCMA and are available to all Local Authorities on the CARO website <u>www.caro.ie</u>. CARO construe to work with their Local Authorities in progressing projects under this scheme.

- The Climate Action Regional Offices in collaboration with the Local Authority Services National Training Group (LASNTG) and other stakeholders have developed an extensive training programme aimed at all staff and elected members. These programmes, which fall under six pillars, are aimed at equipping all local authority staff and elected members, some 30,000 in total, to improve knowledge, skills and understanding to help drive positive and effective climate action through their work. The six pillars are:
  - 1. Championing Leadership
  - 2. Raising Awareness
  - 3. Building Capacity
  - 4. Empowering Change
  - 5. Delivering Action
  - 6. Actioning Policy

#### In this Region:

'Championing Leadership' training of Elected Members and Senior Staff has taken place for:

- Cork County Council on 21<sup>st</sup> May
- $\circ\quad$  Cork City Council on  $4^{th}$  June
- Kerry County Council on 11<sup>th</sup> June
- Limerick City & County Council on 18<sup>th</sup> June 2021
- o and Clare County Council on 2<sup>nd</sup> July

'Building Capacity' training for Local Authority Climate Action Teams took place for the five local authorities in the Atlantic Seaboard South Region. in December 2021 and January 2022.

Nationally, 'Raising Awareness' – for all LA staff has taken place in 2021. **11,703** Local Authority indoor staff have completed this training. Staff across all 31 Local Authorities are currently being given a final opportunity to complete this training during January & February 2022.

The 'Empowering Change' training is due to commence with a pilot session in March 2022 and with a regional rollout thereafter.

See 1.6 in Part 1 for update on council's own climate action programme.

#### 2.7.2 Energy Management

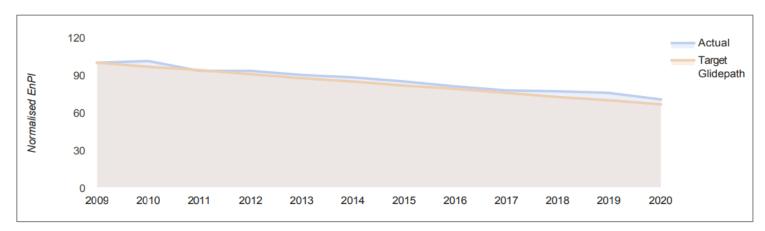
#### 2.7.2.1 SEAI

Public bodies are required under Statuary Instrument 426 of the European Union Energy Efficiency Regulations (2014) as amended to report their energy performance annually. The system by which public bodies report their energy consumption is through the Monitoring and Reporting (M&R) system, managed by the Sustainable Energy Authority of Ireland (SEAI).

Under the National Energy Efficiency Action Plan (NEEAP), Cork County Council had an energy efficiency improvement target of 33% on 2009 energy efficiency figures by 2020.

#### 2.7.2.2 Energy Efficiency Status 2020

At the end of 2020, Cork County Council's energy efficiency was 5.6% worse than the NEEAP target glide path presented in the current SEAI monitoring and reporting scorecard (refer to Figure 1).



#### Figure 1 Cork County Council's energy efficiency performance glide path for 2020 from SEAI M&R

The figures presented below were published by the SEAI in their Annual Report 2020 on Public Sector Energy Efficiency Performance. The major findings are as follows:

- 6.9% better than 2019
- 29.3% better than baseline (2009)
- 5.6% worse than target 'glide-path' target for 2020

#### 2.7.2.3 Energy Management Action Plans 2021

Individual Directorates and SEUs have been invited to submit Energy Management Action Plans (EMAP) for 2021. The actions for 2021 and progress to date are shown in Table 1.

| Directorate | Section                    | Action  | Comment           Remainder of 2018-2020 LEDR programme to be completed in           2021 (8%) i.e. 72 projects = 1,500 sons changed to LED to date           An additional 110 nr. lights have been retrofitted to LED in           locations identified as dark spots |  |  |  |
|-------------|----------------------------|---|---|--|--|--|
|             | Public<br>Lighting         | Public Lighting LED replacement programme   |   |  |  |  |
| Environment |                            | Mallow – Insulate ceiling and walls of office   | Prices sought re insulation   |  |  |  |
|             |                            | Mitchelstown – Install under sink water heaters   | Completed   |  |  |  |
|             | Fire                       | Fermoy – replace existing control system  | completed   |  |  |  |
|             | Fire<br>Stations           | Cobh- dehumidifier  | On order  |  |  |  |
|             |                            | Millstreet – dehumidifier   | On order  |  |  |  |
|             |                            | Charleville – dehumidifier  | On order  |  |  |  |
|             |                            | Bandon – window replacement – windows on order  | On order  |  |  |  |
|             |                            | Env Building - Replacement of doors to reduce heat loss   | completed   |  |  |  |
|             | Inniscarra<br>Env building | Env Building - Replace geothermal with air-to-water heat pump                                       | prices sought   |  |  |  |
|             | _                          | LED Lighting Upgrade- 4 buildings   | prices ought  |  |  |  |
|             |                            | Env Building - Replace kerosene oil boilers   | prices sought   |  |  |  |
|             | Inniscarra                 | Replace 25-year-old kerosene oil boiler with air-to-water heat pump and associated works- completed | completed   |  |  |  |
|             | Wastewater                 | Insulate attic space  | completed   |  |  |  |
|             | Laboratory                 | Replace single glazed PVC doors   | Scheduled for completion Q1 2022  |  |  |  |
|             |                            | Indoor Lighting replacement   | Contractor appointed; works have commenced  |  |  |  |
|             |                            | Building EE Audit (15 no. buildings)  | Desktop studies and site surveys completed, reports underway  |  |  |  |
|             | E&CC                       | Energy Management Software  | Consultant appointed  |  |  |  |

| Directorate    | Section            | Action   | Comment   |  |  |  |  |
|----------------|--------------------|--|---|--|--|--|--|
| Roads &        |                    |  |   |  |  |  |  |
| Transportation |                    |  | €17,000   |  |  |  |  |
|                | Fleet Mgmt<br>Unit | Fuel monitoring data analytics – as recommended by the 2019 energy efficiently           | Implementation is progressing - Fuel card and Jigsaw data being   |  |  |  |  |
|                | Unit               | audit (High KWhs saving potential)   | received by Transpoco software                                    |  |  |  |  |
|                |                    | Newberry office – attic insulation (High KWhs saving potential)                          | €13,000 – under consideration by FMU                              |  |  |  |  |
| Municipal      |                    | Charleville - door screen  | works start date to be confirmed with contractor this week.       |  |  |  |  |
| Districts      |                    |  | Projected delayed due to change of personnel in Architects. Dep.  |  |  |  |  |
|                |                    | Skibbereen - Entrance door replacement   | Completed   |  |  |  |  |
|                |                    | Cobh- heating system upgrade & TRV controls for rads                                     | completed   |  |  |  |  |
|                |                    | Ballyvourney LED lighting & storage heating replacement                                  | completed   |  |  |  |  |
|                |                    | Midleton windows & roof repairs  | Scope of works under investigation by Architects dept. Liaison    |  |  |  |  |
|                |                    |  | with architect's department suggested that input from             |  |  |  |  |
|                |                    |  | Environment Department might be sought on the feasibility of      |  |  |  |  |
|                | Library            |  | different heating systems and their value for money.              |  |  |  |  |
|                | Service            | Clonakility - Change oil fired underfloor heating to electric heating                    | prices being sought   |  |  |  |  |
|                |                    | Bantry - Change electric underfloor heating to electric wall radiator heating            | prices being sought – No progress due to budget constraints, plan |  |  |  |  |
|                |                    |  | to review in 2022   |  |  |  |  |
|                |                    | Passage west - Upgrade of lighting to LED.   | completed   |  |  |  |  |
|                |                    | Replacement of three 16-year-old mobile libraries will mean a significant carbon         | Completed   |  |  |  |  |
|                |                    | emissions reduction in 2021 and onwards.   |   |  |  |  |  |
|                |                    |  | Contractor has visited and assessed site. Works due to be         |  |  |  |  |
|                |                    | Youghal library – retro fit of light fittings with LED's by the Energy & Climate Section | completed in Q1 2022  |  |  |  |  |
|                |                    | Kinsale - Old Mill Library   | Works ongoing   |  |  |  |  |
|                | Architects         | Kanturk Fire Station   | commissioning   |  |  |  |  |
|                |                    | Macroom Fire Station   | Works ongoing   |  |  |  |  |
|                | Mallow             | Pool cover   | €7,500, on order  |  |  |  |  |
|                | Leisure            | Advertising/seeking Tenders for Consultancy Services for the Detail Design               | ongoing   |  |  |  |  |
|                | Centre             | regarding the Upgrade of Mallow Pool including energy efficiency works                   |   |  |  |  |  |
|                |                    | such as new windows, roofing, and improved AHU's   |   |  |  |  |  |
|                | Fermoy             | Development of Tenders Document seeking a contractor to over roof                        |   |  |  |  |  |
|                | Leisure            | Fermoy Swimming Pool c/w the installation of Solar PV Panels                             | Underway  |  |  |  |  |
|                | Centre             |  |   |  |  |  |  |

| Directorate | Section      | Action   | Comment  |  |  |  |
|-------------|--------------|--|--|--|--|--|
|             |              | Replacement of windows & doors phase 2   |  |  |  |  |
|             |              | LED Lighting retrofit completed  | Completed  |  |  |  |
|             |              |  | Completed  |  |  |  |
|             |              |  |  |  |  |  |
|             |              | Annabella  | Awaiting window installation;                              |  |  |  |
|             |              | Ground floor & basement window replacement/ heating controls/ LED lighting     |  |  |  |  |
|             |              | installation/ lab building roof insulation                                     |  |  |  |  |
|             |              | Midleton Lodge   | completed  |  |  |  |
|             | MD - Offices | Window repair/ LED installation/ heating controls                              |  |  |  |  |
|             |              | Spa House  | completed  |  |  |  |
|             |              | Window repair/ LED installation/ heating controls & new energy saving heaters/ |  |  |  |  |
|             |              | underfloor insulation/ new attic insulation                                    |  |  |  |  |
|             | Planning     | Norton House   | Heating controls and boiler being commissioned; windows on |  |  |  |
|             |              | New gas boiler & heating controls / windows/ LED Lighting/ attic insulation    | order; LED Lighting complete; attic insulation complete    |  |  |  |
|             | IT           | ICT - SAN replacement with SSD drives  | completed  |  |  |  |
|             |              | ICT- removal of physical phones and replace with CISCO Jabber phones           | ongoing  |  |  |  |
|             |              | ICT - Desktop PC changeover to Laptop PCs                                      | completed  |  |  |  |

#### Table 1 2021 EMAP actions

Note the above actions are dependent on funding approval within the respective Directorate.

#### 2.7.2.4 Important dates

| Date                                 | Description                      |
|--------------------------------------|----------------------------------|
| 29th & 30th March & 31 <sup>st</sup> | ISO 50001 re-certification audit |
| March 2022                           |                                  |
| Table 2 2021 key dates               |                                  |

Table 2 2021 key dates

#### ISO 50001 2.7.2.5

Cork County Councils Energy Management System (EnMS) is accredited to the ISO 50001 standard. Cork County Council is therefore compliant with SI 426, which is the statutory instrument that requires all large organisations to either have completed an organisational energy audit or have implemented an approved EnMS. An ISO 50001 surveillance audit was successfully completed on the 11th & 12th May 2021.

#### 2.7.2.6 Significant Energy Users (SEU)

ISO 50001 is an organisational energy management system. A requirement of the ISO 50001 accreditation is that Cork County Council continuously monitors and reports on its SEU's. Cork County Council has four nr. Significant Energy Users (SEU). Cumulatively they account for more than 80% of all energy consumption. The 2019 percentage breakdown is provided below:

- Public Lighting (37%)
- Fleet (33%)
- County Hall campus (5%)
- Leisure Centres (8%)
  - Fermoy
  - Mallow
  - O Dunmanway

#### 2.7.2.7 Energy Efficiency Status

The Energy & Climate Change Section monitor the energy consumption of each SEU monthly using Energy Performance Indicators (EnPI). The EnPI for each Significant Energy User is described as follows:

- County Hall has two EnPIs
  - > A formula called CUSUM predicts what energy should have been used based on past performance and is adjusted for weather conditions.
  - ➢ kW/m²/year
- Fleet
  - ➢ Is based on the average monthly litres/100km over the past 12 months.
- The Swimming Pools
  - > A formula called CUSUM predicts what energy should have been used based on past performance and is adjusted for weather conditions.
  - kW/m²/year
- **Public lighting** is calculated as the average wattage per lamp in the County. This energy performance indicator (EnPI) is reviewed annually.

The E&CC Section are currently reviewing the appropriateness of these EnPIs as part of CCC ISO 50001 compliance. New or additional EnPIs may be agreed with the relevant SEUs as part of this review process where required. Monthly EnPIs for 2020/ 2021 are presented in Figure 2 hereunder:

| Monthly SEU Energy Performance Indicators (EnPI) |                   |                       |                                  |                                   |                            |   |  |                       |              |   |                        |                   |
|--|-------------------|-----------------------|----------------------------------|-----------------------------------|----------------------------|---|--|-----------------------|--------------|---|------------------------|-------------------|
|  | County Hall       |                       | Mallow Pool                      |                                   | Fermoy Pool                |   | Dunmanway Pool                                   |                       | Fleet        | Public Lighting                                     |                        |                   |
|  |                   | Monthly Actual<br>Gas | Total Energy                     | Monthly Actual<br>Energy Use      | Total Energy               | Monthly Actual<br>Energy Use  | Total Energy                                     | Monthly<br>Actual Gas | Total Energy | Litres/ 100km/ year<br>(rolling 12 monthly<br>EnPl) | ₩atts/ lamp            |                   |
|  | Heating<br>Degree |                       | ise (rolling 12<br>monthly EnPl) | v k¥h/m2/year<br>Predicted Energy | kVh/m2/year<br>(rolling 12 | v k∀h/m2/year<br>Predicted Energy<br>Use (rolling 12<br>monthly EnPl)<br>(above/below | Predicted Gas<br>use (rolling 12<br>(above/below | kWh/m2/year           | 16.61        | 117.44  | 2020 Annual<br>Average |                   |
|  | Days              |                       |                                  | (above/below                      | monthly EnPl)              |   |  | 17.27                 | 122.14       | 4% Yellow<br>warning                                |                        |                   |
|  |                   | baseline of 0%)       |                                  | baseline of 0%)                   |                            | baseline of 0%)   |  | baseline of<br>0%)    |              | 17.93   | 126.83                 | 8% Red<br>warning |
| Oct-20   | 182               | 4%                    | 129                              | -20%                              | 814                        | 22%   | 433  | -32%                  | 777          | 16.64   | 117.44                 |                   |
| Nov-20   | 206               | 12%                   | 127                              | -37%                              | 784                        |   | 445  | -68%                  | 726          | 16.55   | 117.44                 |                   |
| Dec-20   | 306               | -2%                   | 127                              | 3%                                | 797                        | 51%   | 450  | -39%                  | 701          | 16.61   | 117.44                 |                   |
| Jan-21   | 335               | 2%                    | 124                              | -33%                              | 783                        | 38%   | 480  | -45%                  | 667          | 16.72   | 117.44                 |                   |
| Feb-21   | 265               | 11%                   | 124                              | -121%                             | 714                        |   | 502  | -65%                  | 610          | 16.70   | 117.44                 |                   |
| Mar-21   | 256               | 1%                    | 121                              | -87%                              | 678                        | 31%   | 505  | -78%                  | 571          | 16.42   | 117.44                 |                   |
| Apr-21   | 241               | -13%                  | 121                              | -114%                             | 682                        | -29%  | 530  | -81%                  | 559          | 16.69   | 117.44                 |                   |
| May-21   | 192               | -15%                  | 121                              | -111%                             | 687                        | -2%   | 550  | -78%                  | 564          | 17.06   | 117.44                 |                   |
| Jun-21   | 74                | 0%                    | 121                              | -22%                              | 712                        | 40%   | 576  | -23%                  | 579          | 17.17   | 117.44                 |                   |
| Jul-21   | 29                | 3%                    | 121                              | -49%                              | 711                        | 67%   | 618  | 6%                    | 603          | 17.31   | 117.44                 |                   |
| Aug-21   | 35                | 6%                    | 120                              | -58%                              | 713                        | 83%   | 665  | -59%                  | 573          | 17.06   |                        |                   |
| Sep-21   | 48                | -3%                   | 118                              |                                   | 699                        | 57%   | 707  | -45%                  | 564          | 17.02   | 117.44                 |                   |

Figure 2 SEU Monthly Energy Performance Indicators

(01\_2022\_W)

Coordination and compilation of report led by Caroline Healy, assisted by the Support Services Team Environment, Climate Action, Emergency Services & Rural Broadband Directorate and edited by Ted O'Leary, Senior Exec Officer. Tel: 021 4532757 -- email: ted.oleary@corkcoco.ie